#### **Distribution Agreement**

In presenting this thesis as partial fulfillment of the requirement for an advanced degree from Emory University, I hereby grant to Emory University and its agents the non-exclusive license to archive, make accessible, and display my thesis in whole or in part in all forms of media, now or hereafter known, including display on the worldwide web. I understand that I may select some access restrictions as part of the online submission of this thesis. I retain the right to use in future works (such as articles or books) all or part of this thesis.

Signature

.....

.....

Ndubuisi K. Anyalechi

Date

#### THE EFFECT OF ALTERNATIVE HOUSING SUPPORT FOR HOMELESS PERSONS WITH

#### TUBERCULOSIS IN FULTON AND DEKALB COUNTIES IN GEORGIA 2009- 2016

Ву

Ndubuisi K. Anyalechi

MPH

**Prevention Science** 

JUAN LEON, Ph.D. MPH.

(Thesis Committee Chair)

ALAWODE OLADELE, MD.MPH.

(Thesis Advisor)

# THE EFFECT OF ALTERNATIVE HOUSING SUPPORT FOR HOMELESS PERSONS WITH TUBERCULOSIS IN FULTON AND DEKALB COUNTIES IN GEORGIA 2009- 2016

Ву

Ndubuisi K. Anyalechi

MB; BS

College of Medicine, Abia State University

2004

Thesis Committee Chair: Juan Leon, Ph.D. MPH.

An abstract of

A thesis submitted to the Faculty of the

Rollins School of Public Health of Emory University

in partial fulfillment of the requirement for the degree of

Master of Public Health in Prevention Science

May 2020

#### ABSTRACT

# THE EFFECT OF ALTERNATIVE HOUSING SUPPORT FOR HOMELESS PERSONS WITH TUBERCULOSIS IN FULTON AND DEKALB COUNTIES IN GEORGIA 2009- 2016.

By Ndubuisi K. Anyalechi

**Introduction**. Tuberculosis (TB) is a contagious infectious disease that has been a permanent challenge throughout human history. Mycobacterium TB (M. TB), the bacteria that causes TB has been present for over 70,000 years, and it currently infects nearly 2 billion people worldwide, with around 10.4 million new cases of TB each year. In 2017, 10 million people fell ill with TB, and 1.6 million died from the disease (including 300,000 people infected with the human immunodeficiency syndrome). While the rate of TB among the United States (US) homeless persons may be 20 times that of the general adult population, studies suggest that most urban homeless TB cases are attributable to ongoing transmission of TB within the homeless group. Since 1996, the State of Georgia TB Program has been housing homeless TB patients through the Alternative Housing Project (AHP) in partnership with the American Lung Association (ALA) to facilitate Directly Observed Therapy (DOT), ensure TB treatment completion, and prevent TB transmission in this population and the community.

**Methods**. The study is a quantitative retrospective study on homeless TB patients in the US between January 2009 and December 2016. The study aims: to analyze the effect of the AHP on TB treatment completion rates amongst homeless TB patients in Fulton and Dekalb Counties Georgia (FAD); to compare the FAD TB treatment completion rates amongst homeless TB patients

with national rates; and to determine the relationship of substance abuse to completion rates. Data for the 175 FAD TB patients participating in the AHP were obtained from the ALA and verified with the State Electronic Notification Disease Surveillance System (SENDSS). The data for the 2,549 homeless TB patients in the national group was obtained from the Centers for Disease Control and Prevention's National TB Surveillance System through the Wide-ranging On-Line data for Epidemiologic Research. Descriptive statistics were conducted on the patients in both groups, and Pearson's Chi-square was conducted to determine the relationship between AHP and completion rates; while the odds ratios and 95% Confidence Intervals were used to determine the relationship of substance use with completion rates and alternative housing and completion rates.

**Results**. Overall TB completion rates were higher in FAD (93%) when compared to national (85%). There was no significant relationship between substance use and TB completion for the FAD (0R 0.350 95% CI (0.121, 1.007)) and National (OR 1.103 95%CI (0.887,1.372) populations. There was a significant relationship AHP and TB completion (OR 2.278 95%CI [1.282, 4.049]).

**Discussion**. The available evidence of the effect of a structured intervention on treatment initiation, adherence and completion presented in this study suggests that AHP is an effective program in FAD and Georgia and can be replicated in other parts of the U.S. to improve the treatment outcome of homeless TB patients.

## THE EFFECT OF ALTERNATIVE HOUSING SUPPORT FOR HOMELESS PERSONS WITH

#### TUBERCULOSIS IN FULTON AND DEKALB COUNTIES IN GEORGIA- 2009- 2016

Ву

Ndubuisi K. Anyalechi

MB; BS

College of Medicine, Abia State University

2004

Thesis Committee Chair: Juan Leon, Ph.D. MPH.

A thesis submitted to the Faculty of the Rollins School of Public Health

Emory University; in partial fulfillment of the requirements for the

Degree of Master of Public Health in Prevention Science

MAY 2020

# Acknowledgments

To everyone who has made this work a success, your prayers and thoughts were much

appreciated.

To my Chair and Advisor, thank you for your guidance and patience and a special thanks to the

American Lung Association for their support throughout this project.

Thank you, Lord, for your faithfulness.

# **Table of Contents**

Chapter One: Introduction1
Chapter Two: Literature review6
Chapter Three: Methodology18
Ethical review18
Study Aim18
Study population18
TB Treatment completion data20
Data Analysis20
Results22
Chapter Four: Discussion24
References
Table 1
Table 2
Figure 1
Appendices

#### **Chapter 1- Introduction**

#### **Overview**

Tuberculosis (TB) is an infectious disease that usually infects the lungs but can attack almost any part of the body[1]. While the World Health Organization estimates that 1.8 billion people are infected with Mycobacterium Tuberculosis (M. TB)[2], the bacteria that causes TB, it is estimated that between 80-85 percent of TB cases occur in the lungs and this type of disease is referred to as Pulmonary TB (PTB)[3]. Although a preventable and treatable disease, TB causes more than a million deaths each year, and this ancient infectious disease, unfortunately, poses several challenges to both the individual who is infected and their community[4]. About 80% of tuberculosis cases in the United States are diagnosed by positive culture results for Mycobacterium tuberculosis, with more than 90% of those cases tested for susceptibility[5, 6]. Recommended treatment varies between 6-9 months for cases that are isoniazid and rifampicin susceptible, while cases of drug resistance TB can take between 18-24 months to treat[7]. Monitoring all patients receiving TB treatment is essential in TB management to assess their response to the drug treatment; regular monitoring also helps to ensure that patients complete their treatment[8].

In high-income and low-income countries alike, homeless people are at risk of TB. They are more likely to be exposed to TB bacteria due to their living conditions in hostel accommodation or settings where homeless people gather to sleep or socialize[9].

In the United States, it is the responsibility of the state and local health departments to prevent and control the spread of TB in communities[10]. Likewise, Fulton and Dekalb TB control and

prevention programs ensure that the chain of transmission of TB is interrupted by adopting three strategies that are focused on TB elimination. The first strategy is to identify active TB cases and link them to care, which entails finding and reporting persons who have TB, ensuring that they complete recommended therapy by directly observing them swallow the medications, and, in exceptional circumstances, using confinement measures. The second strategy is finding and screening persons who may have been exposed to an infectious individual with TB to determine whether they have TB infection or TB disease and equally providing them with appropriate treatment in the event of active disease. The third strategy aims at screening high-risk populations to detect persons infected or exposed to M. TB, who could benefit from therapy to prevent the latent infection from progressing to TB disease[10].

#### Scope of Problem with Homelessness

Most of the challenges of TB prevention and treatment stem from the issues around susceptibility and known risk factors that can be categorized into three broad sectors: individual biological factors (e.g., immunodeficiency states, diabetes), social and economic circumstances (e.g., crowding, poverty, poor nutrition), and environmental and institutional factors (e.g., silica dust, poor ventilation)[11]. For homeless patients, their vulnerability function in two major pathways: increased risks for exposure and infection and an increased risk for progression from infection to active disease[12].

Homelessness poses a severe barrier to treatment completion for TB control programs[13]. And to determine the effect of alternative housing on TB treatment completion rates, it is essential to understand the factors affecting these populations who are significantly exposed to health

problems and often faced with difficulties in accessing care[14]. Social and economic determinants of ill health must be appropriately addressed together with the adequate implementation of the specific interventions available today to combat those diseases that disproportionally affect these vulnerable populations[15]. As such, it becomes an important viewpoint to understand and document the role of social determinants of health and how it can affects the health outcomes of the least advantaged in the society[16].

The recent economic downturn has increased the risk of homelessness, which has necessitated the need to focus on preventing TB in the homeless population[17]. Homeless individuals are at an increased risk of substance abuse, frequent incarceration, and human immunodeficiency virus (HIV) infection, which are also risk factors for TB[13]. And a lack of stable housing prevents homeless individuals to promptly address many of these health issues and prolonged disease diagnosis, such as TB[13]. There is also the risk of developing Multi-Drug resistant TB among those who have been previously diagnosed for TB and did not complete prescribed treatment(rifampicin, isoniazid, pyrazinamide, and ethambutol) due to their homelessness[18]. Although there is no universally agreed-upon definition of homelessness; however, in general, the homeless can be defined as persons who do not have customary and regular access to a conventional dwelling or residence[19]. The homeless population also represents a substantial risk group among U.S.-born TB patients, and ongoing efforts are needed to address TB cases in this high-risk population to achieve TB elimination[20].

Although homeless shelters and other inexpensive housing options for the homeless are vital to the survival of these persons, there is substantial potential for TB transmission in such facilities, especially in the winter when shelters are likely to be more crowded, and ventilation from the

outside may be diminished[21]. During recent years, public health authorities in the US have focused on TB control and prevention among persons experiencing homelessness, because many of the largest TB outbreaks have involved such persons in shelters and other inexpensive housing[20]. Treating TB infection and disease among persons experiencing homelessness is complicated by such factors as frequent relocation, comorbidities (e.g., mental illness and substance abuse), and mistrust of the health care system. Therefore, establishing partnerships among key stakeholders is essential for ensuring an effective, coordinated response and intervention[20].

#### Goal

The goal of my thesis is to evaluate the effect of the Alternative Housing Project on homeless tuberculosis patients' treatment completion rates in Fulton and Dekalb Counties, Georgia.

#### **Hypothesis**

According to the Georgia Department of Public Health, homeless Tuberculosis patients *will* complete Tuberculosis medications if enrolled in the Alternative Housing Program.

#### **Specific Aims**

- Describe the public health prevention science around the Alternative Housing Project as it relates to TB prevention.
- 2. Analyze data from AHP participants and evaluate their progress in treatment and determine the association of other risk factors that can hinder the completion rate and increase the drop-out rate. E.g., substance abuse, joblessness, HIV

#### Significance of the study

Evidence-based public health interventions like the Alternative Housing Project (AHP) play an essential role in the overall health, longevity, and productivity of a community, as it aims at directly mitigating issues around TB treatment completion and compliance for homeless TB patients. AHP is designed to have a direct impact on improving quality of life, address homeless TB patient's health challenges, and provide an overall cost-benefit to TB control programs. The analysis presented in my study will further enhance the view of Public health decision makers, funders and the public in the advantage of developing a strong collaboration/partnership that will address a public health challenge like TB amongst homeless population.

#### **Chapter 2- Literature Review**

#### **History of Tuberculosis**

Tuberculosis (TB) is a contagious infectious disease that has always been a permanent challenge throughout human history[22]. Studies from Egyptian mummies dating back to 2400 B.C. show skeletal deformities typical of TB characteristic Pott's lesions and similar abnormalities are clearly illustrated in early Egyptian art[23, 24].

The first written documents describing TB, dating back to 3300 and 2300 years ago, were found in India and China, respectively, and the ancient Hebrew word schachepheth is used in the Biblical books of Deuteronomy and Leviticus to describe TB[22]. In the same period, in the Andean region, archeological evidence of early TB, including Pott's deformities, was provided by Peruvian mummies, suggesting that the disease was present even before the colonization of the first European pioneers in South America[22]. In ancient Greece, TB was well known and called Phthisis. Hippocrates described Phthisis as a fatal disease, especially for young adults, accurately defining its symptoms and the characteristic tubercular lung lesions[25].

In 1720, for the first time, the infectious origin of TB was conjectured by the English physician Benjamin Marten, in his publication "A New Theory of Consumption." Both terms consumption and phthisis were used in the 17<sup>th</sup> and 18<sup>th</sup> centuries until in the mid-19<sup>th</sup> century when Johann Lukas Schönlein coined the term "tuberculosis." In the 18<sup>th</sup> century in Western Europe, TB had become epidemic with a mortality rate as high as 900 deaths per 100,000 inhabitants per year, more elevated among young people. For this reason, TB was also called "the robber of youth[22]."

The explosion of the European population and the growth of large urban centers made Europe the epicenter of many TB epidemics[26], and by the first half of the 19<sup>th</sup> century TB incidence peaked; but due to improved sanitation and housing by the second half TB mortality had decreased[27].

Understanding of the pathogenesis of tuberculosis began with the work of Théophile Laennec at the beginning of the 19th century and was further advanced by the demonstration of the transmissibility of Mycobacterium TB infection by Jean-Antoine Villemin in 1865[22]. The identification of the tubercle bacillus as the etiologic agent by Robert Koch on 24 March 1882 marked a milestone in the fight against TB[26]. The 20th century brought a steady drop of morbidity and mortality due to TB, in the developed world, because of better public health practices, massive vaccination with Calmette-Guérin bacillus (BCG) vaccine and the advent of antibiotics such as streptomycin in 1944 and isoniazid in 1952[22, 28]. Shortly after the TB bacterium was identified in the late 1800s, a TB test was created; however, it was not until the late 1940s that an effective antibiotic for the treatment of TB was available[22]. In 1950, scientist Renee Dubos predicted that the TB bacteria would eventually develop resistance to antibiotics. And in 1956, strains of TB that were resistant to streptomycin, para-amino salicylic acid (PAS), and isoniazid (INH) was discovered in Great Britain and were eventually dubbed multi-drug resistant TB or MDR-TB[29].

#### **TB Global Burden**

TB disease is one of the leading causes of death globally, and the infection also found in every country of the world[30]. The history of TB is part of the history of humanity since TB is one of the oldest infectious diseases affecting humankind[26]. Mycobacterium TB (M.TB), the bacteria that causes TB, has been present for 70,000 years, and it currently infects nearly 2 billion people worldwide, with around 10.4 million new cases of TB each year[15, 22]. Almost one-third of the world's population are carriers of the TB bacillus and are at risk for developing active TB disease. One in every ten people infected with M.TB will become sick with active TB disease, and if untreated while they are contagious, each person with active TB is likely to infect at least ten to fifteen people through airborne transmission every year[15].

TB is also the leading killer among individuals infected with HIV; today, a quarter of million TB deaths are HIV-associated, with most of them in Africa[31]. TB has always been associated with a high mortality rate over the centuries, and in recent decades, it is estimated to be responsible for 1.4 million deaths in patients infected with the human immunodeficiency virus (HIV)[22]. In 2017, 10 million people fell ill with TB, and 1.6 million died from the disease (including 300,000 people with HIV), and in the same year an estimated 1 million children became ill with TB, and 230,000 children died of TB (including children with HIV associated TB)[32].

Contrary to control and prevention efforts, global TB incidence is still growing at one percent per year, with higher rates occurring in Africa, but in another part of the world like the United States, these intense control efforts are helping to reduce or stabilize the incidence rates[33]. Interestingly, TB is treatable, but 5000 people are killed every day by the deadly disease; and if

left unchecked within 20 years, TB would kill an estimated 35 million people. Ninety-eight percent of TB death are in the developing countries affecting young adults in their most productive years; however, TB also affects the most vulnerable such as the poorest and malnourished globally[34]. Global TB burden sometimes needs to be determined in terms of incidence per capita rather than using absolute numbers. The incidence per capita rates will enable comparisons with other regions with similar rates and may subsequently provide true representation of TB global incidence.[35].

MDR-TB is a particular type of drug-resistant TB that refers to a person infected with bacterium resistant to two of the most critical TB drugs, isoniazid (INH) and rifampicin (RMP)[36]. The global burden of MDR-TB has recently increased by an annual rate of more than 20%[15] and the emergence of drug-resistant TB is often attributed to the failure to implement proper TB control programs and correctly managing TB cases[37]. According to the World Health Organization (WHO), approximately only half of all patients treated for MDR-TB achieved a successful outcome[38]. The number of people estimated to have had MDR-TB in 2016 was 600,000 with almost half of these cases (47%) found in India, China, and the Russian Federation[4].

#### TB in the USA

By the dawn of the 19<sup>th</sup> century, TB, or consumption, had killed one in seven of all the people that ever lived[39]. And by the early twentieth century, TB was the leading cause of death in the United States, and one of the most feared diseases in the world[22]. It was estimated that, at the turn of the century, 450 Americans died of TB every day, most between the ages of 15 and 44[40]. The disease was so common and so terrible that it was often equated with death itself[39].

Remarkably, from 1953 to 1984, the number of reported TB cases in the United States had declined at a rate of approximately 5% a year, from higher than 84,000 cases in 1953 to nearly 22,000 in 1984[41]. This decline was due primarily to public health intervention which focused on sanitation and proper hygiene[42]; Unfortunately, from 1985 to 1992, reported TB cases increased by 20% mainly due to the emergence of the HIV epidemic, cutbacks in public health infrastructure and treatment programs, increasing poverty, homelessness, the occurrence of TB in foreign-born persons from TB endemic countries and drug abuse[41]. The resurgence and increased TB cases in the USA were first pronounced when 3,811 TB cases in New York were also reported to have been co-infected with the Human Immuno-deficiency virus (HIV)[41]. Today TB and HIV are two catastrophic diseases affecting millions of people worldwide, and are considered to be a pandemic by the WHO[43]. Studies have found that the HIV pandemic has increased TB prevalence globally, but its impact has been highest in developing countries in Africa, Asia, and Latin America[30]. Currently, it is estimated that more than 675,000 people have died of HIV/AIDS in the U.S. since the beginning of the HIV epidemic[44].

Since 1992, a massive influx of federal funds and a renewed emphasis on TB therapy, prevention, and control again led to TB to decline in the United States [42]. In 2017, the Centers for Disease Control and Prevention (CDC) reported a total of 9,105 new cases of tuberculosis (TB) in the United States, representing an incidence rate of 2.8 cases per 100,000 population[45]. The case count decreased by 1.6% from 2016 to 2017, and the rate declined by 2.5% over the same period[46]. These decreases are consistent with the slight decline in TB seen over the past several years and reflecting the impact of a more aggressive approach to eliminating TB[45]. In the same year (2017), eleven states, the District of Columbia (DC), and New York reported incidence rates above the national average of 2.8 cases per 100,000. TB case counts were highest in California, Texas, New York (including New York City), and Florida, and together, these four states accounted for just under half of the total cases in the United States[45]. While in 2016, about 528 deaths in the United States were attributed to TB, representing an increase from 470 deaths attributed to TB in 2015[47].

CDC works with state and local partners to achieve the goal of TB elimination in the United States. One critical activity is collecting TB surveillance data to track national progress toward TB elimination and to inform TB prevention and control activities[46]. Health departments in the 50 states and the District of Columbia electronically report to CDC verified TB cases that meet the CDC and Council of State and Territorial Epidemiologists' surveillance case definition. Reported data includes the patient's country of birth, self-identified race, and ethnicity (i.e., Hispanic or non-Hispanic), HIV status, drug-susceptibility test results, and information on risk factors, including homelessness and residence in a congregate setting (i.e., long-term care or correctional facility)[46].

#### **TB** Overview in Georgia

Elimination of TB is defined as reducing TB disease incidence in the United States to less than 1 case per million persons per year[48]. Although TB incidence is decreasing, epidemiologic modeling by the U.S. CDC projects that the goal of TB elimination may not be attained in this century with the current rates of decline nationally[49]. TB is a reportable disease in Georgia, and cases must be reported electronically through the State Electronic Notifiable Disease Surveillance System (SENDSS), a secure web-based surveillance software developed by DPH, or by calling, emailing, or faxing a report to DPH[50].

In 2017, Georgia reported a total of 293 new TB cases, which represented a 3% decrease from 301 in 2016 with an overall TB case rate decrease of about 68% since 1991. According to the CDC, the TB case rate in Georgia has also decreased from 2.9 cases per 100,000 persons during 2016 to 2.8 cases per 100,000 in 2017, which is equal to the 2017 U.S. case rate[50]. This rate ranked Georgia as the 6th state with the most number of reported new cases in the U.S. and ranked 12th for the TB case rate (per 100,000 population) among the 50 reporting states[50]. All Georgia physicians, laboratories, and other health care providers are required by law to report clinical and laboratory-confirmed TB cases under their care to the Georgia Department of Public Health (DPH)[50]. Cases may be directly reported to a County Health Department, a District Health Office, or to the state TB program which is responsible for the systematic collection of all reported TB cases in the state. Timely reporting of TB cases enables the state TB program to assess the national TB indicators and offer the opportunity for public health staff at the district level to follow-up patients, administer directly observed therapy, and monitor TB treatment until completion[50]. As part of the process of interrupting the chain of TB transmission, public health

staff are equally required to evaluate, screen exposed individuals, and control TB outbreaks ensuring that each patient meets the required national TB indicators which are an essential part of the process and outcome measures for TB control programs in the United States[51]. These indicators are selected by CDC in cooperation with partners in state and local health departments[47]. And as part of TB elimination in Georgia, these indicators are assessed to determine the effect of prevention control measures put in place by the state TB program and the health departments[50].

The State of Georgia began a TB prevention program in 1996, housing homeless TB patients through the Alternative Housing Project (AHP) in partnership with the American Lung Association (ALA) (Appendix iii). The American Lung Association is a non-profit health organization whose mission is to save lives by improving lung health and preventing lung disease through education, advocacy, and research. For more than a century, the American Lung Association has led the fight for healthy lungs and healthy air[39]. The primary goals of AHP included facilitating DOT, ensuring TB treatment completion, and prevent TB transmission in this population and the community.

AHP effectiveness is measured through patient completion rates. When a patient completes treatment within the program's specified completion time frame, it suggests that the program's process was effective in addressing the challenges of the TB homeless individual (Appendix iii).

For an individual to be eligible for AHP, it must be demonstrated by the county that the homeless patient has had an unstable home environment for more than 12 months with evidence of active TB. Verification criteria for inclusion with active TB disease include one or more of the following: positive culture, positive nucleic acid amplification test, positive smear, with an abnormal chest X-ray, or provider diagnosis with signs or symptoms (Appendix iii).

Hundreds of tuberculosis patients have utilized the Alternative Housing Program since 1996 (Appendix iii)[50], the Program uses inexpensive motels, trailers, duplexes, apartments, and houses in ensuring stable housing for the patients Appendix iii). The Health Departments provide Directly Observed Therapy (DOT) and transportation to TB and Ryan White clinic appointments (Appendix v). On July 1, 2005, the American Lung Association in Georgia (ALA) began to extend its services to provide housing services for non-infectious clients. The plan to place homeless patients in area housing requires frequent communication among ALA area hospitals and county TB Clinics. In addition to the formal agreements between ALA and rental establishments, letters of agreement are on file from all participating districts (Appendix v). These letters demonstrate a commitment to the Alternative Housing Program by each District TB Program. Monthly patient care reviews are mandatory to ensure that continuity of care is maintained, and other needed services are being provided. A designated Outreach Worker (ORW) provide DOT and patient follow-up (Appendix iii).

#### TB Cases in Fulton and Dekalb County, Georgia

In 2017, Georgia reported a total of 293 new TB cases, which represented a 3% decrease from 301 in 2016 with an overall TB case rate decrease of about 68% since 1991[50]. According to the CDC, the TB case rate in Georgia has also decreased from 2.9 cases per 100,000 persons during 2016 to 2.8 cases per 100,000 in 2017, which is equal to the 2017 U.S. case rate[46]. This rate ranked Georgia as the 6th state with the highest number of reported new cases in the U.S. and

ranked 12th for the TB case rate (per 100,000 population) among the 50 reporting states [47]. In the same vein, among the 159 counties in Georgia, four counties in the metropolitan Atlanta area reported the highest number of TB cases in 2017: DeKalb (66 cases), Fulton (42), Gwinnett (42), and Cobb (18). Interestingly, these four counties accounted for 57% of all TB cases reported in Georgia in 2017[50]. Amongst Georgia's 18 Health Districts responsible for public health in the state's 159 counties, DeKalb Health District had the highest TB case rate in 2017 (8.8 per 100,000), followed by the Albany District (4.9 per 100,000) and the Columbus District (4.4 per 100,000). Between 2013 and 2017, an average of 12 individuals reportedly died each year of TB in Georgia, with the highest number of deaths reported as 18 in 2016[50].

As TB incidence falls, TB becomes concentrated in particularly vulnerable groups, such as the poor, the homeless, migrants, people living with HIV/AIDS, people with harmful alcohol use, illicit drug users, prisoners, and other marginalized groups[52]. In other words, measuring the number of new cases occurring among these groups each year remains the best overall indicator of progress toward TB elimination[53]. In 2017, CDC reported risk factors associated with persons diagnosed with TB as follows: 19.9% reported having diabetes, 8.9% reported excessive alcohol use, 5.5% were co-infected with HIV (of TB cases with HIV test results reported), 6.7% reported using non-injectable drugs (1.2% reported using injecting drugs), 4.6% reported being homeless in the past year, and 3.1% were residents of correctional settings at the time of diagnosis[47]. These risk factors have also been identified as major contributory factors to the high incidence of TB in Fulton and Dekalb counties[50].

#### **TB Burden and Homelessness**

In the United States, 1% of the population experiences homelessness each year, but more than 5% of people with TB reported being homeless within the year before diagnosis[13]. Unfortunately, the increasing number of homeless individuals further complicates the fact that TB remains a challenging issue among the homeless population due to their unstable housing and limited access to health care[52]; and compared with the general population, homeless individuals have a higher risk for latent TB infection (LTBI) and progression to active disease[54]. As such, efforts to prevent TB transmission and disease among the homeless group in the United States remain essential to continued progress toward TB elimination. Although the number of TB cases among persons experiencing homelessness decreased between 1994 and 2010, the proportion of total TB cases that occurred among homeless persons remained stable, at 6%, and they were disproportionately represented in genotype clusters that suggested local transmission[13]. Despite the overall decline in tuberculosis (TB) incidence in the United States to a record low, outbreaks of TB among homeless persons continue to challenge TB control efforts[54].

In 2009, the Mississippi State Department of Health TB Program, assisted by the CDC and other agencies, contained the Jackson-area TB outbreak among homeless individuals[55]. The primary outbreak contributor were lack of periodic TB screening among homeless shelter clients, and the challenges identified to have hindered improved outcomes as part of containing this outbreak were specifically, inadequate attention to the societal problem of homelessness itself[55]. In another reported incidence, in January 2010, public health officials recognized an outbreak of TB after three overnight guests at a homeless shelter in Illinois received diagnoses of TB disease

caused by Mycobacterium tuberculosis isolates with matching genotype patterns. As of September 2011, a total of 28 outbreak-associated cases involving shelter guests, dating back to 2007, had been recognized, indicating ongoing M. tuberculosis transmission[54].

Confirmed or suspected TB in a homeless person should be immediately reported to the health department so that a treatment plan can be decided upon and potentially exposed persons located and examined[56]. Patients with TB should be counseled and voluntarily tested for human immunodeficiency virus (HIV) infection because TB treatment recommendations are different for HIV-seropositive and HIV-seronegative persons[56, 57].TB therapy should be directly observed (DOT) whenever possible[57]. Ensuring DOT may require the establishment of special shelters or other long-term-care arrangements for homeless persons with TB[56]. And due to the significance of TB among homeless persons, it is recommended by the Advisory Council for the Elimination of TB to suspect TB in any homeless individual with a history of fever and productive cough for more than 1-3 weeks[56].

#### **Chapter 3- Methodology**

#### **Ethical Review**

This study proposal received a waiver from the Emory University Institutional Review Board (IRB, Appendix i) and an exemption approval from the Georgia Department of Public Health (DPH, Appendix ii) IRB. This study was waived and approved by both entities because the data were collected and analyzed as part of routine TB surveillance, and the study was not considered research involving human subjects. The investigator had access to the data through the DPH's State Electronic Notifiable Disease Surveillance System.

#### Study Aim

This study aimed to analyze the effect of alternative housing provided by the American Lung Association (ALA) through the DPH funded Alternative Housing Project (AHP) on TB treatment completion rates amongst homeless TB patients in Fulton and Dekalb Counties Georgia (FAD). Also, the study aimed to compare the TB treatment completion rates amongst homeless TB patients with substance abuse between FAD and national rates.

#### **Study Population**

The 50 states and the District of Columbia report all verified TB cases to the Centers for Disease Control and Prevention (CDC) as part of the National TB Surveillance System [46]

The populations for this study are homeless TB patients who received alternative housing support in FAD and those who were reported as homeless to the CDC from all 50 states.

FAD population consists of homeless TB individuals who were enrolled in the alternative housing program and reported to the Georgia State Electronic Notifiable and Disease Surveillance System. The national population consists of homeless TB patients who were reported from the 50 states and the District of Colombia into the Centers of Disease Control and Preventions National TB Surveillance System.

An individual was considered to be homeless if the person lacked a fixed, regular, and adequate night-time residence during the 12 months before the initial diagnostic evaluation for TB. Also, the person was considered to be homeless if they had a primary night-time residence which was a publicly or privately operated shelter, an institution that provides a temporary residence, or a public or private building not designated for, or ordinarily used as, regular sleeping accommodation for human beings; or had no home or was alternating between multiple residences[13].

A total of 2,724 patients with treatment completion outcomes across the 50 states and 175 patients in FAD participating in the American Lung Association alternative housing project (ALA-AHP) between January 2009 to December 2016 were included in this study. District TB programs are responsible for entering treatment outcomes into the State Electronic Notifiable Disease Surveillance System (SENDSS). The DPH TB state program compiles all the data in SENDSS and sends it to the CDC National TB Surveillance System.

#### **TB Treatment Completion Data**

The DPH requires the ALA to report on the completion status of all patients enrolled in the AHP. The American Lung Association (ALA) reports the number of patients who complete the program on time, patients who complete the program later than expected, and the patient who does not complete the program.

Treatment failure risk factors such as substance use (e.g., alcoholism, illicit drugs) are additional variables collected on patients who complete or fail to complete their treatment through the AHP. Treatment completion is defined as completed treatment without evidence of treatment failure and record showing that sputum smear or culture results in the last month of treatment were negative[58]. Substance use was defined as anyone who indulged in use of illicit drugs that either stimulates (cocaine, amphetamines) or inhibits (heroine or sedatives – hypnotics) the central nervous system or cause hallucinogenic effects (such as marijuana or LSD) [59]. The AHP establishes separate time frames for patients to complete their treatment based on the recommendation from the district TB program to ensure clinical improvements. The DPH considers a patient to have completed their treatment if the treatment was completed through Directly Observed Therapy (DOT) within the established time frame and or remained in the program until treatment completion.

#### Data Analysis

#### **Descriptive Statistics**

The main variables analyzed for the 175 patients participating in the FAD AHP were: Enrollment status – individuals who meet criteria for homelessness and bacteriology findings consistent with

TB disease, treatment completion status, and substance use. The ALA provided the records of patients who had participated in the AHP program during the period under study. TB completion rates were calculated by adding the total number of homeless patients who completed treatment within the same period and dividing the sum by the total number of eligible TB patients considered to be homeless. The completion rates records received from ALA-AHP were verified in SENDSS for accuracy and completeness and exported into Microsoft Excel for analysis. National data from the CDC's Wide-ranging On-Line data for Epidemiologic Research (CDC WONDER) was reviewed for the same study. A total of 2,549 TB cases were found to have been reported as homeless TB cases. The CDC WONDER national data was exported into Microsoft Excel and categorized into the same three variables as the FAD data (enrollment status, treatment completion status and substance use).

The data in Microsoft Excel was exported into SPSS Statistics version 25 for windows for statistical analysis; all *p*-value was set at 0.05. A test of significance was conducted to compare the demographics of the study groups. Chi-square test of association was then used to determine the completion rates in the exposure groups (FAD and national); while the odds ratios and 95% confidence intervals were constructed to determine the association of substance use in the exposure group with completion rates and alternative housing and completion rates. A bivariate demographic analysis of each exposure group to the outcome (Completion Rates) was conducted to assess other factors that may be associated with completion rates

#### Results

A total of 2724 homeless tuberculosis (TB) patient records were reviewed for this study. Of these total records, n=175 were records of homeless TB patients in FAD and n= 2,549 were records for homeless TB patients nationally without the records from the state of Georgia treatment completion from January 2009- December 2016.

To identify possible differences between National & FAD, I compared various demographic characteristics between the FAD and National populations and conducted a statistical test of significance for this comparison. FAD populations had a significantly higher percentage of individuals born in the US and who reported substance use, than National populations. Generally, most of the disease sites were Pulmonary for both FAD and National with a higher percentage of Extrapulmonary disease site in FAD compared to National. In conclusion, in reviewing the demographics characteristics there was a significant difference for all demographic's characteristics, except for age and gender demographics characteristics of FAD compared to National (Table 1).

Furthermore, to determine the Tuberculosis completion rates between FAD and National with the relationship of substance use and TB completion rates, I conducted a Pearson chi square test and odds ratio analysis with 95% confidence interval. Overall TB completion rates were significantly higher in FAD 93% when compared to national 85% (Table 2). TB completion rates for substance users for FAD and National were 21% and 50% respectively. The odds ratios for the relationship between TB treatment completion and substance use in FAD (OR 0.350 [0.121, 1.007]) and national data (OR 1.103 [0.887, 1.372]) were not significant because the confidence

interval crossed one. In contrast, the odds ratio for the relationship between treatment completion for AHP and TB completion rates was greater than 1 and was significant (2.278 [1.282, 4.049]).

To compare FAD and national treatment completion rates, a retrospective analysis of TB treatment completion rates from 1993-2017 was conducted by reviewing Online Tuberculosis Information System (OTIS) data. In this analysis, before the introduction of alternative housing in 1996, Fulton and Dekalb, completion rates amongst TB homeless patients were lower than national completion rates. By 2003, both FAD and national completion rates were the same. However, by 2010, FAD completion rate was higher compared to the national rates, which plateaued. FAD reported a 10% increase in completion rates in 2015 and remained higher than the national rates to date (Fig 1).

#### **Chapter 4- Discussion**

The goal of my thesis was to evaluate the effect of the Alternative Housing Project on homeless tuberculosis patients' treatment completion rates in Fulton and Dekalb (FAD) Counties, Georgia and compare the FAD TB treatment completion rates to National TB completion rates among homeless persons. The results from this study showed that the TB treatment completion rates for FAD were higher than national; and substance use had no significant relationship with TB treatment completion rates for homeless patients in both FAD and national. More importantly, this study also presented a statistically significant result for the relationship between the alternative housing with TB treatment completion rates among TB homeless population in FAD.

One reason for the high TB treatment completion rates in FAD could be the introduction of alternative housing support in Georgia. Since 1996 Georgia Department of Public Health TB control program in collaboration with American Lung Association have been providing alternative housing support to homeless TB patients (Appendix iii). This partnership focused on the timely initiation and completion of TB treatment among homeless TB patients by ensuring that each patient is provided the necessary support needed during their TB treatment (Appendix v). Another hypothesis was that TB homeless patients in FAD were compliance with Directly Observed Therapy (DOT) due to the presence of stable housing provided by ALA. In a previous report on TB treatment among seronegative human immunodeficiency virus (HIV) patients with non-cavitary pulmonary TB, who were at risk of exposure to drug resistance TB, it was shown that DOT in combination with case management, could improve completion of TB treatment when risk factors associated with poor adherence were present [60].

A second result showed no statistically significant relationship between substance use and TB completion rates among homeless patients in both FAD and nationally. This finding contradicts the literature which states that illicit drug users have difficulty completing medical evaluations or adhering to treatment[61]. Also in another study of TB patients that reported substance use in United States, it was seen that patients who abuse substances remain contagious longer because of treatment failure[62]. One possible reason for this result could be the use of DOT to improve treatment adherence among TB patient who are in a rehabilitation program for illicit drug use. A related study, showed over 80% TB treatment completion among drug users in a methadone program[63]. This success was due to the optimization of the time during rehabilitation lessons for illicit drug use to coincide with when they received their TB medication, which invariable enhanced compliance to TB treatment overall [63].

Furthermore, it was seen in this study that FAD saw a steady increase in TB treatment completion rates for homeless person between 1993 and 2017 when compared to National rates. One possible reason for the steady increase in completion rate was the provision of stable housing, adequate case management and sustainable psycho-social support (e.g. food, clothes, support finding a job etc.) needed to encourage adherence and treatment completion. Evidence from a previous study among homeless young adults aged 18 to 23 who were recruited from a community drop-in center and indulged in substance use, suggested that when a homeless individual perceive a high level of social support, their ability to understand that current actions have an impact on the future increases [64]. In other words, this understanding motivates them to engage in positive health practices which will in turn keep them out of the streets and out of trouble in the long run. One of AHP main program's sustainability plan is providing social support

by routinely making sure that each patient has food, clean clothes and support finding jobs (Appendix iv).

#### Strengths

Data obtained from this study was acquired from two sources; the ALA for FAD data and the CDC's OTIS for national data. Data for FAD has been methodically collected since 1996 when the AHP was established in Georgia. The ability to utilize robust data from the specified data sources is a strength of this study because of the completeness, accuracy, and reliability of the data. The 21% and 50% treatment completion rates among substance users is a clear evidence of the quality of data obtained and analyzed in this study (Table 2).

Furthermore, each dataset assessed multiple variables in addition to completion rates. The variables included in this study were gender, age range, origin of birth, and substance use and assessment of multiple variables in this study offered a holistic view of other factors that may affect TB completion rates in the homeless population (Appendix vi).

#### Limitations

When comparing the AHP FAD data to national CDC OTIS data, one identified limitation is the lack of comparable programs to the alternative housing program. In addition, it is difficult to consider other preventative initiatives that other state and local health departments may be doing to decrease TB incidence in the homeless community. Moreover, the reduction in Federal funding for public health programs have limited the establishment of intervention programs like AHP in other parts of the country which would have enabled a fair program comparison.

#### Implications

The improved clinical outcomes of a homeless TB patient and the success to TB control program, in general, are dependent on the individuals taking the medication and completing the full course of treatment. The provision of stable housing and mitigating psycho-social issues among TB homeless individuals appears to be the key factors necessary to ensure decreased TB incidence among this population. Furthermore, the opportunity to partner with drug rehabilitation programs to deliver DOT should also be considered as critical components of strategies to address the tuberculosis epidemic in drug users.

#### Conclusion

The available evidence of the effect of a structured intervention on treatment initiation, adherence and completion presented in this study suggests that AHP is an effective program in FAD and Georgia and can be replicated in other parts of the U.S. to improve the treatment outcome of homeless TB patients.

#### References

- 1. Kahwati LC, F.C., Halpern M, et al., Screening For Latent Tuberculosis Infection In Adults: An Evidence Review For The U.S. Preventive Services Task Force. International Journal Of Environmental Research And Public Health, 2016.
- 2. Dye, C., et al., Global Burden Of Tuberculosis: Estimated Incidence, Prevalence, And Mortality By Country. WHO Global Surveillance And Monitoring Project. The Journal Of the American Medical Association, 1999. **282**(7): p. 677-86.
- 3. Ravimohan, S., et al., Tuberculosis And Lung Damage: From Epidemiology To Pathophysiology. European Respiratory Review, 2018. **27**(147): p. 170077.
- Anonymous, Global, Regional, And National Burden Of Tuberculosis, 1990-2016: Results From The Global Burden of Diseases, Injuries, And Risk Factors 2016 Study. Lancet Infect Dis, 2018. 18(12): p. 1329-1349.
- LoBue, P.A., D.A. Enarson, and T.C. Thoen, Tuberculosis In humans And Its Epidemiology, Diagnosis and Treatment In The United States. International Journal Of Tuberculosis and Lung Disease, 2010.
  14(10): p. 1226-32.
- Friedman, E.E., H.D. Dean, and W.A. Duffus, Incorporation Of Social Determinants Of Health In the Peer-Reviewed Literature: A Systematic Review Of Articles Authored By the National Center For HIV/AIDS, Viral Hepatitis, STD, And TB Prevention. Public Health Reports (Washington, D.C. : 1974), 2018. 133(4): p. 392-412.
- 7. Winston, C.A. and K. Mitruka, Treatment Duration For Patients Wth Drug-Resistant Tuberculosis, United States. Emerging Infectious Diseases, 2012. **18**(7): p. 1201-1202.
- 8. Organization, W.H., Treatment Of Tuberculosis: Guidelines. 4th edition. Monitoring During Treatment, 2010.
- 9. Power, R. and G. Hunter, Developing A Strategy For Community-Based Health Promotion Targeting Homeless Populations. Health Education Research, 2001. **16**(5): p. 593-602.
- Balaban, V., et al., Tuberculosis Elimination Efforts In The United States In The Era Of Insurance Expansion And The Affordable Care Act. Public Health Reports (Washington, D.C. : 1974), 2015.
  130(4): p. 349-354.
- 11. Narasimhan, P., et al., Risk Factors For Tuberculosis. Pulmonary Medicine, 2013. **2013**: p. 828939-828939.
- 12. CDC, Essential Components Of A Tuberculosis Prevention And Control Program. Recommendations Of The Advisory Council For The Elimination Of Tuberculosis. Morbidity Mortality Weekly Rreport (MMWR) Recommendation Report, 1995. **44**(Rr-11): p. 1-16.
- 13. Bamrah, S., Yelk Woodruff, R. S., Powell, K., Ghosh, S., Kammerer, J. S., & Haddad, M. B., Tuberculosis Among The Homeless, United States, 1994-2010. The International Journal of Tuberculosis and Lung Disease: The Official Journal of the International Union Against Tuberculosis and Lung Disease 2013. **17(11)**: p. 1414–1419.
- 14. Stuurman, A.L., et al., Interventions For Improving Adherence To Treatment For Latent Tuberculosis Infection: A Systematic Review. Bio Medical Central Infectious Diseases Journal, 2016. **16**: p. 257-257.
- 15. Raviglione, M., & Sulis, G., Tuberculosis 2015: Burden, Challenges And Strategy For Control And Elimination. Infectious Disease Reports, 2016. **8(2)**: p. 6570.
- 16. Singh, G.K., et al., Social Determinants Of Health In The United States: Addressing Major Health Inequality Trends For The Nation, 1935-2016. International Journal Of Maternal And Child Health And AIDS, 2017. **6**(2): p. 139-164.

- 17. Feske, M.L., et al., Counting The Homeless: A Previously Incalculable Tuberculosis Risk And Its Social Determinants. American Journal of Public Health, 2013. **103**(5): p. 839-848.
- 18. Seung, K.J., S. Keshavjee, and M.L. Rich, Multidrug-Resistant Tuberculosis And Extensively Drug-Resistant Tuberculosis. Cold Spring Harbor Perspectives In Medicine, 2015. **5**(9): p. a017863a017863.
- 19. Lee, B.A., K.A. Tyler, and J.D. Wright, The New Homelessness Revisited. Annual Review Of Sociology, 2010. **36**: p. 501-521.
- 20. CDC, Prevention And Control Of Tuberculosis In U.S. Communities With At-Risk Minority Populations. Recommendations Of The Advisory Council For The Elimination Of Tuberculosis. Morbidity Mortality Weekly Report(MMWR)- Recommendation Report, 1992. **41**(Rr-5): p. 1-11.
- 21. Elwood, P.C., Tuberculosis In A Common Lodging-House. British Journal Of Preventive And Social Medicine, 1961. **15**(2): p. 89-92.
- 22. Barberis, I., et al., History Of Tuberculosis: From The First Historical Records To The Isolation Of Koch's Bacillus. Journal Of Preventive Medicine And Hygiene, 2017. **58**(1): p. E9-E12.
- 23. Donoghue, H.D., Lee, O. Y., Minnikin, D. E., Besra, G. S., Taylor, J. H., & Spigelman, M., Tuberculosis In Dr Granville's Mummy: A Molecular Re-examination Of The Earliest Known Egyptian Mummy To Be Scientifically Examined And Given A Medical Diagnosis. Proceeding Biological Sciences Journal, 2010. **277(1678)**: p. 51–56.
- 24. Cave, A.D., The Evidence For The Incidence Of Tuberculosis In Ancient Egypt. British Journal of Tuberculosis, 1939. **33**(3): p. 142-152.
- 25. Frith, J., History Of Tuberculosis. Part 1 Phthisis, Consumption And The White Plague. Journal of Military and Veterans' Health, 2016. **22(2)**.
- 26. Daniel, T.M., The History Of Tuberculosis. Respiratory Medical Journal, 2016. **100(11)**: p. 1862-1870.
- 27. Van Helden, P.D., The Economic Divide And Tuberculosis. Tuberculosis Is Not Just A Medical Problem, But Also A Problem Of Social Inequality And Poverty. EMBO reports, 2003. **4 Spec No**(Suppl 1): p. S24-S28.
- 28. Luca S., M.T., History Of BCG. Maedica (Buchar), 2013. **8(1)**: p. 53-58.
- 29. Nguyen, L., Antibiotic Resistance Mechanisms In M. Tuberculosis: An Update. Archives of Toxicology, 2016. **90**(7): p. 1585-1604.
- 30. Zaman, K., Tuberculosis: A Global Health Problem. Journal of Health, Population, and Nutrition, 2010. **28**(2): p. 111-113.
- 31. Kwan, C.K. and J.D. Ernst, HIV And Tuberculosis: A Deadly Human Syndemic. Clinical Microbiology Reviews, 2011. **24**(2): p. 351-376.
- MacNeil A, G.P., Sismanidis C, Maloney S, Floyd K., Global Epidemiology of Tuberculosis And Progress Toward Achieving Global Targets. MMWR Morbidity Mortality Weekly Report 2019. 68: p. 263–266.
- 33. Jassal, M.S. and W.R. Bishai, Epidemiology And Challenges To The Elimination Of Global Tuberculosis. Clinical Infectious Diseases : An Official Publication Of The Infectious Diseases Society Of America, 2010. **50(3)**(0 3): p. S156-S164.
- 34. Jamison DT, B.J., Measham AR, et al., Disease Control Priorities In Developing Countries. The International Bank for Reconstruction and Development / The World Bank; New York: Oxford University Press, 2006.
- 35. Glaziou, P., et al., Global Epidemiology Of Tuberculosis. Cold Spring Harbor Perspectives in Medicine, 2014. **5**(2): p. a017798-a017798.
- 36. Stagg, H.R., et al., Isoniazid-Resistant Tuberculosis: A Cause For Concern? The International Journal Of Tuberculosis And Lung Disease, 2017. **21**(2): p. 129-139.

- 37. Powell, K.M., VanderEnde, D. S., Holland, D. P., Haddad, M. B., Yarn, B., Yamin, A. S., Ray, S. M., Outbreak Of Drug-Resistant Mycobacterium Tuberculosis Among Homeless People In Atlanta, Georgia, 2008-2015. Public Health Reports (Washington, D.C. : 1974), 2017. **132(2)**: p. 231–240.
- 38. Lange, C., et al., Drug-Resistant Tuberculosis: An Update On Disease Burden, Diagnosis And Treatment. Respirology, 2018. **23**(7): p. 656-673.
- 39. Association, A.L., Early Research And Treatment Of Tuberculosis In The 19th Century. 2007.
- 40. F.Murray, J., A Century Of Tuberculosis. American Journal Of Respiratory And Critical Care Medicine, 2004. **169.11**.
- 41. Kamholz, S.L., Resurgence Of Tuberculosis: The Perspective A Dozen Years Later. Journal Of The Association For Academic Minority Physcians, 1996. **7**(3): p. 83-6.
- 42. J., A., Sbarbaro Tuberculosis: Yesterday,Today &Tomorrow. Annal Of Internal Medicine Journal, 1995. **122(12)**: p. 955-956.
- 43. Ousman Mahmud, C.D., Luma Akil and Hafiz A. Ahmad 2, HIV And Tuberculosis Trends In The United States And Select Sub-Saharan Africa Countries. International Journal Of Environmental Research And Public Health 2011. **8(6)**: p. 2524-2532.
- 44. CDC, Mortality Attributable To HIV Infection/AIDS--United States, 1981-1990. Morbidty Mortality Weekly Report (MMWR) 1991. **40**(3): p. 41-4.
- 45. Stewart, R.J., et al., Tuberculosis United States, 2017. MMWR. Morbidity And Mortality Weekly Report, 2018. **67**(11): p. 317-323.
- 46. CDC-WONDER, Online Tuberculosis Information System (OTIS) National Tuberculosis Surveillance System. United States: U.S Department of Health and Human Services (US DHHS), Centers for Disease Control And Prevention., 2018.
- 47. Kai, H.Y., et al., National Tuberculosis Indicator Project-User Guide. 2015. p. 1-150.
- 48. Lönnroth, K., et al., Towards Tuberculosis Elimination: An Action Framework For Low-Incidence Countries. The European Respiratory Journal, 2015. **45**(4): p. 928-952.
- 49. Castro, K.G., et al., Estimating Tuberculosis Cases And Their Economic Costs Averted In The United States Over the past two decades. The International Journal of Tuberculosis and Lung Disease: The Official Journal of The International Union Against Tuberculosis and Lung Disease, 2016. 20(7): p. 926-933.
- 50. GA-OASIS, Online Analytical Statistical Information System (OASIS) Georgia Department Of Public Health: Tuberculosis Control and Prevention Program, 2018.
- Negandhi, H., Tiwari, R., Sharma, A., Nair, R., Zodpey, S., Reddy Allam, R., & Oruganti,G, Rapid Assessment Of Facilitators And Barriers Related To The Acceptance, Challenges And Community Perception Of Daily Regimen For Treating Tuberculosis In India. Global Health Action, 2017. 10(1) p. 129-315.
- 52. Gianella, C., Ugarte-Gil, C., Caro, G., Aylas, R., Castro, C., & Lema, C., TB In Vulnerable Populations: The Case Of An Indigenous Community In The Peruvian Amazon. Health and Human Rights, 2016.
  18(1): p. 55–68.
- 53. Philip C. Hopewell, M.M.P., MD, PhD, Tuberculosis, Vulnerability, And Access To Quality Care. The Journal of the American Medical Association, 2005.
- 54. CDC, Tuberculosis Outbreak Associated With A Homeless Shelter Kane County, Illinois, 2007-2011. Morbidity Mortality Weekly Report (MMWR), 2012: p. 61(11).
- 55. Azevedo MJ, C.D., Lawrence S, Jackson A, Bhuiyan AR, Hall D, Anderson B, Franklin D, Brown D, Wilkerson P, Beckett G., Tuberculosis Containment Among The Homeless in Metropolitan Jackson, Mississippi. Journal Mississippi State Medical Association, 2015. **56(8)**: p. 243-8.
- 56. CDC, Prevention And Control Of Tuberculosis Among Homeless Persons. Recommendations Of The Advisory Council For The Elimination Of Tuberculosis. Morbidity and Mortality Weekly Report (MMWR) Recommendation Report, 1992. **41**(Rr-5): p. 13-23.

- 57. Padmapriyadarsini, C., G. Narendran, and S. Swaminathan, Diagnosis & Treatment Of Tuberculosis In HIV Co-Infected Patients. The Indian Journal of Medical Research, 2011. **134**(6): p. 850-865.
- 58. Anonymous, Guidence For National Tuberculosis Programs On The Management Of Tuberculosis In Children. 2014(2nd Edition).
- 59. Peragallo, J., V. Biousse, and N.J. Newman, Ocular Manifestations Of Drug And Alcohol Abuse. Current Opinion In Pahthalmology, 2013. **24**(6): p. 566-573.
- 60. Taylor, Z., C.M. Nolan, and H.M. Blumberg, Controlling Tuberculosis In The United States. Recommendations From The American Thoracic Society, CDC, And The Infectious Diseases Society of America. Morbidity Mortality Weekly Report(MMWR) Recommendation Report, 2005. **54**(Rr-12): p. 1-81.
- 61. Deiss, R.G., T.C. Rodwell, and R.S. Garfein, Tuberculosis And Illicit Drug Use: Review And Update. Clinical Infectious Diseases : An Official Publication of The Infectious Diseases Society Of America, 2009. **48**(1): p. 72-82.
- 62. Oeltmann, J.E., et al., Tuberculosis And Substance Abuse In The United States, 1997-2006. Archives Of Internal Medicine, 2009. **169**(2): p. 189-97.
- Gourevitch, M.N., et al., Successful Adherence To Observed Prophylaxis And Treatment Of Tuberculosis Among Drug Users In A Methadone Program. Journal Addictive Diseases, 1996.
  15(1): p. 93-104.
- 64. Gomez, R., S.J. Thompson, and A.N. Barczyk, Factors Associated With Substance Use Among Homeless Young Adults. Substance Abuse, 2010. **31**(1): p. 24-34.

## **Tables and Figure**

#### Table 1: Demographic distribution of homeless TB patients Fulton and Dekalb county, Georgia (FAD)

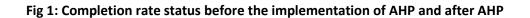
	FAD	National	P Value
n	175	2549	
Origin of Birth U.S Born	86%	84%	<.001
Age Median (Range)	50 (45-54)	50 (45-54)	>.05
Substance Use (Yes)	91%	48%*	<.001
Disease Site			<.001
Pulmonary	84.2%	85.6%	
Extrapulmonary	8.3%	6.3%	
Both	7.4%	7.8%	
Gender			
Male	86%	84%	>.05

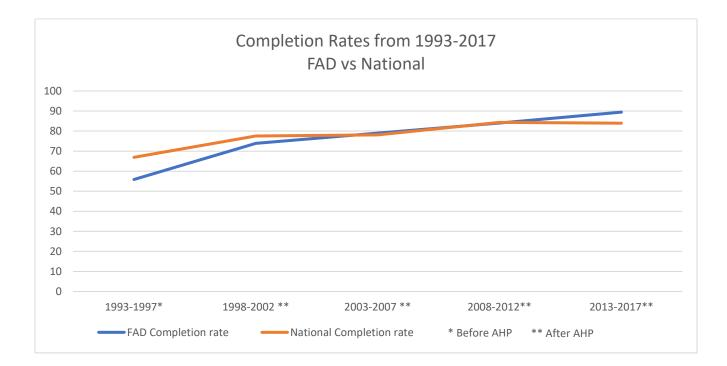
and Nationally (2009-2016) and statistical comparison of significance

\* 1.1% of national substance use population was not reported


# Table 2: Relationships of Substance Use and Alternative Housing with TB Completion Rates

	VALUE
TB COMPLETION RATES	
FAD	93%
National	85%
TB COMPLETION RATES AMONG THOSE ENGAGED IN SUBSTANCE USE	
FAD	21%
National	50%
ODDS RATIO OF SUBSTANCE USE WITH TB COMPLETION RATE: OR (95%CI)	
FAD	0.350 (0.121, 1.007)
National	1.103 (0.887, 1.372)
ODDS RATIO OF ALTERNATIVE HOUSING (HOUSED/NO HOUSING [REFERENCE GROUP]) WITH COMPLETION RATE: OR (95%CI)	2.278 (1.282, 4.049)






#### Appendix i



#### Appendix ii



Brian Kirtland, Ph.D. Berg of Patie leads (Ph.D. a bit factorial leader to and the second second leads (Ph.D. a bit factorial leader to and the second lead (Ph.D. a bit factorial leader to and the second lead (Ph.D. a bit factorial leader to and the second lead (Ph.D. a bit factorial leader to and the second lead (Ph.D. a bit factorial leader to and the second lead (Ph.D. a bit factorial leader to and the second lead (Ph.D. a bit factorial leader to and the second lead (Ph.D. a bit factorial leader to and the second lead (Ph.D. a bit factorial leader to and the second lead (Ph.D. a bit factorial leader to and the second lead (Ph.D. a bit factorial leader to and the second lead (Ph.D. a bit factorial lead (Ph.D. a bit fac

#### Appendix iii

Enablers/Incentives Patient Enrollment Form 24 Alternative Housing For Homeless Tuberculosis Patients In Georgia

#### Overview

The closure of the TB Unit at Northwest Georgia Regional Hospital (NWGRH) required public health to identify alternative housing for homiess patients idicharged from actic care hospitals within the State of Georgia. These patients, some of whom are infectious, need stable housing in which to receive locitcy Observed Therapy (OD), meals and referring for social services. Working in collaboration with Metro TB Task Force, the American Lung Sociation in Georgia (ALAG), regived Health System and the Altanta TB Prevention Coalition (ATPC), this plan addresses these public health needs for the statewide TB Program.

The Division of Public Health, TB Unit, Office of Infectious Disease, contracts with the AIAG to provide alternative housing (including meaks, personal supples, transportation (non TB divic appointments are coordinated through sub-contracted vandors and MARTA tokens for non-infectious patients) and referrals for social services for the homeless TB patients). Through the contract with AIAG, the VP of Public Policy & Health Promotions, how Health Promotions Meanages and a Patient Sarvices Coordinator, manage this promotions Meanages and a Patient Sarvices Coordinator, manage this promotions Meanages and a Patient Sarvices Coordinator, manage this promotions Meanages and a Patient Sarvices Coordinator, manage this promotions Meanages and a Patient Sarvices Coordinator, manage this promotions Meanages and a Patient Sarvices Coordinator, manage this promotions Meanages and a Patient Sarvices Coordinator, manage this promotions Meanages and a Patient Sarvices Coordinator, manage this promotions Meanages and a Patient Sarvices Coordinator, manage this promotions Meanages and a Patient Sarvices Coordinator, manage this promotions Meanages and a Patient Sarvices Coordinator, manage this promotions Meanages and a Patient Sarvices Coordinator, manage this promotions Meanages and a Patient Sarvices Coordinator, manage this promotions Meanages and a Patient Sarvices Coordinator, manage this promotions Meanages and a Patient Sarvices Coordinator, manage this promotions Meanages and a Patient Sarvices Coordinator, manage this promotions Meanages and a Patient Sarvices Coordinator, manage this promotions Meanages and a Patient Sarvices Coordinator, manage this promotions Meanages and a Patient Sarvices Coordinator, manages this promotions Meanages and a Patient Sarvices Coordinator, manages this promotions Meanages and a Patient Sarvices Coordinator, manages this promotions Meanages and patient Sarvices Coordinator, manages this promotions Meanages and patient Sarvices Coordinator, manages this pro

Hundred of fuberculosis patients have utilized the Alternative Housing horsport since 1506. The Frequent utilizes tangeneise models, brakes, doplexes, patrements and houses. The Health Departments provide D01 and transportation to TB and Ryan White clinic appointments. July 1, 2005, American Lung Association in Georgia began to extend its services to provide housing services for non-infectious clients.

The plan to place homeless patients in area housing requires frequent communication among ALAG area hospitali, and county TB Clinics. In addition to the formal agreements between ALG and rental establishments, letters of agreements are on file from all participating districts. These letters dimensitaria a commitment to the Alternative Housing Program by each District TB Program. Monthly patient care reviews are mandatory to ensure that continuity of care is maniformed and other needed services are being and being the service of the service of the service of the set of the service of the service service of the service area being the contently of the service service area being distributions of the service of the service service of the service distribution distr

ALAG/HousingProcedures 7-2015

provided. A designated Outreach Worker (ORW) provide DOT and patient follow-up.

#### Procedures for Alternative Housing Program

Purpose: Proceedures for Internative Rousing Program Funds are provided by the Georgia Department of Public Health, TS Unit, to the American Lung Association in Georgia (ALAG) to provide assistances for tamporary housing and to Exclisitate Directly Observed Therapy (DOT) to ensure completion of therapy among homeless TB patients:

ALA in Georgia	Health District	Georgia DPH – TB Control Program
Provide technical assistance in locating appropriate housing for 18 health districts and contracts with housing vendors	Identify housing possibilities and work with ALAG to secure contracts, assess tuberculosis patients for housing placement and financial assistance	Consultation
Maintain weekly communication & conduct monthly case review with Health Districts	Maintain weekly communication & participate in monthly case review with ALAG	Technical Assistance
Participate/facilitate multidisciplinary team conferences to maintain patient continuity of care after hospital discharge	Provide directly observed therapy and TB medical management	Administrative Support
Establish goals that can be used to measure progress	Provide transportation to the TB, Ryan White and Infectious Disease clinics	Disburse Funds
	Preserve and ensure lines of communications	Preserve and ensure lines of communications


Program: I. The Program will enable homeless TB patients to complete TB therapy by assisting with housing, meals, non-TB climic transportation substance abuse/mental health referrals and DOT.

ALAG Blossing Procedures 7-2015

#### Appendix iv



#### Appendix v



#### Appendix vi

	FAD	NATIONAL
RIGIN OF BIRTH (U.S BORN)		
Odds ratio (95% CI)	0.897 (0.851,0.946)	0.937 (0.686,1.280)
UBSTANCE USE (YES)		
Odds ratio (95% CI)	0.350 (0.121,1.007)	1.103 (0.887,1.172)
ender (male)		
p-value	0.078	0.841
Odds ratio (95% CI)	0.335(0.095,1.186)	1.039(0.715,1.510
DISEASE SITE		
P-value	<.001	<.001

Table 3: Bivariate Demographic Analysis of Each Demographic Exposure to the Outcome (TB Completion Rates)