#### **Distribution Agreement**

In presenting this thesis or dissertation as a partial fulfillment of the requirements for an advanced degree from Emory University, I hereby grant to Emory University and its agents the non-exclusive license to archive, make accessible, and display my thesis or dissertation in whole or in part in all forms of media, now or hereafter known, including display on the world wide web. I understand that I may select some access restrictions as part of the online submission of this thesis or dissertation. I retain all ownership rights to the copyright of the thesis or dissertation. I also retain the right to use in future works (such as articles or books) all or part of this thesis or dissertation.

Signature:

Anthony Mufarreh

Date <u>05/1/21</u>

Lifestyle Counseling Trends in Ambulatory Care Settings: Results from National Ambulatory Medical Care Survey (NAMCS)

By

Anthony Mufarreh MPH

Department of Epidemiology

Ambar Kulshreshtha, MD, PhD Committee Chair

Amit Shah, MD, MSCR Committee Member Lifestyle Counseling Trends in Ambulatory Care Settings: Results from National Ambulatory Medical Care Survey (NAMCS)

By

Anthony Mufarreh

Bachelor of Science University of Michigan 2019

Thesis Committee Chair: Ambar Kulshreshtha, MD, PhD

An abstract of A thesis submitted to the Faculty of the Rollins School of Public Health of Emory University in partial fulfillment of the requirements for the degree of Master of Public Health in Epidemiology 2021

#### Abstract

#### Lifestyle Counseling Trends in Ambulatory Care Settings: Results from National Ambulatory Medical Care Survey (NAMCS) By Anthony Mufarreh

#### Background:

The American College of Cardiology and American Heart Association 2013 (ACC/AHA) guidelines emphasized lifestyle counseling as the foundation for ASCVD prevention. We aim to examine trends in lifestyle counseling among statin users in a nationally representative, ambulatory database.

#### Methods:

The National Ambulatory Medical Care Survey (NAMCS) provides measures of ambulatory medical care services used in the United States. Sample consisted of patients >40 years, that were seen in ambulatory primary care clinics. We examined trends in lifestyle counseling included weight reduction, diet, exercise, and tobacco cessation in patients receiving statins from 2006-2016. Patient sample weights were applied to enable nationally representative estimates. Univariate and logistic regression analysis performed.

#### Results:

From 2006-2016, 42,362 total outpatient visits involved statin users in primary care visits in the US. Overall, any type of lifestyle counselling remained low at <25% in primary care settings. Diet counseling declined from 23.5% in 2006 to 20.5% in 2016, similar trends with exercise counseling (19.3% in 2006 to 15.7% in 2016). Among current smokers, 30.5% received tobacco counseling in 2006 and 32.2% in 2016. In regression analysis, no significant change was found for any lifestyle counseling post-2013 compared to years prior after adjusting for sociodemographics, comorbidities, and region. Adults 70 years and older are less likely to receive weight, diet, exercise, and tobacco counseling.

#### Conclusion:

Despite the ACC/AHA guidelines emphasis on lifestyle for high-risk populations, counseling rates remain low in primary care clinics. More interventions focusing on lifestyle are needed in ambulatory clinic settings for primary and secondary prevention of CVD.

#### Lifestyle Counseling Trends in Ambulatory Care Settings: Results from National Ambulatory Medical Care Survey (NAMCS)

By

Anthony Mufarreh

Bachelor of Science University of Michigan 2019

Thesis Committee Chair: Ambar Kulshreshtha, MD, PhD

A thesis submitted to the Faculty of the Rollins School of Public Health of Emory University in partial fulfillment of the requirements for the degree of Master of Public Health in Epidemiology 2021

#### Introduction:

Atherosclerotic cardiovascular disease (ASCVD) constitutes of coronary artery disease, ischemic stroke, transient ischemic attack, and peripheral artery disease, continues to be highly prevalent and a leading cause of death in the United States<sup>1</sup>. Over 300,000 deaths annually in the US are attributed to coronary heart disease (CHD)<sup>2</sup>. Additionally, ASCVD patients face exceedingly high healthcare utilization costs from suboptimal treatment, along with high burden of disease<sup>3</sup>.

Lifestyle counseling and behavior changes represent low-risk and efficacious methods for reduction of cardiovascular disease (CVD) risk-factors, including ideal dietary patterns, increased physical activity, weight loss, and tobacco use cessation<sup>4</sup>. This type of lifestyle medicine, defined as daily practices that impacts both the prevention and treatment of disease, is known to induce short and long-term health benefits<sup>5</sup>.

Prior studies have evaluated the protective role of lifestyle changes for reducing ASCVD risk. The US Preventative services Task Force examined diet and exercise counseling effects on cardiovascular disease prevention in adults, finding decreases in cardiovascular events, blood pressure and low-density lipoprotein levels, and adiposity-related outcomes in high-risk individuals<sup>6</sup>. Among those with established cardiovascular disease (CVD), exercise and diet counseling were associated with improved biomarkers for CVD and reduced mortality<sup>7</sup>. One meta-analysis of randomized-control trails, individual smoking cessation counseling resulted in statistically significant smoking abstinence at 6-12 months follow-up among CVD patients<sup>8</sup>. Favorable trends in hypertension and blood low-density lipoprotein (LDL) were seen in cerebrovascular disease patients after tobacco and exercise counseling were implementation<sup>9</sup>.

Additionally, reduction in major cardiovascular events among overweight and obese patients were seen post weight loss reduction counseling initiation<sup>10</sup>.

The 2013 American College of Cardiology and American Heart Association (ACC/AHA) treatment guidelines for ASCVD reemphasized the use of lifestyle counseling as a fundamental, first-line treatment for high-risk groups at all stages of lipid-lowering treatment. ACC/AHA guidelines emphasizes lifestyle counseling use for both primary and secondary prevention of ASCVD and recommends all individuals receiving cholesterol-lowering statin therapy concurrently receive lifestyle counseling treatments<sup>11</sup>.

Primary care practitioners are well-positioned to reduce cardiovascular risk factors due to continuity and comprehensiveness of care and high frequency of chronic disease patients seen in primary care settings<sup>12</sup>. Despite challenges, several intervention strategies for lifestyle counseling have been shown effective<sup>13</sup>. ACC/AHA guidelines are directed towards primary care settings<sup>11</sup>.

Little is known regarding trends in lifestyle counseling use among high-risk ASCVD patients, and whether the 2013 ACC/AHA guidelines strong emphasis of lifestyle counseling helped improve counselling rates in primary care setting. Our goal was to describe national estimates of lifestyle counseling (diet, exercise, weight loss, tobacco) among current statin users and other high risk-groups in a primary care setting, using data from the National Ambulatory Medical Care Survey (NAMCS) from 2006-2016.

#### Methods:

The National Ambulatory Medical Care Survey (NAMCS) was formed in 1973 to create national estimates of ambulatory medical care services provided in the United States. Conducted by the National Center for Health Statistics, NAMCS provides nationally representative information on ambulatory office-based visits to non-federally employed physicians engaged in direct patient care. Non-patient care specialties excluded. Offices are sampled by specialty and geographic and randomly assigned a one-week reporting period, recording services offered (lab tests, procedures, examinations, treatments, lifestyle counseling, etc.), demographics, comorbidities, and current medications for each visit. The national survey is conducted and administered annually by the National Center for Health Statistics (NCHS) in the Centers for Disease Control and Prevention (CDC), more detailed methodology for available online<sup>14</sup>.

All adults 40 years and older and currently taking statin medication from 2006-2016 were analyzed. Further subsets included current smokers and obesity (BMI ≥30). Study years 2012-2016 created separate datasets for community health center office types and all other office types, therefore 2006-2011 community health centers were excluded to ensure consistent population across the study period.

Lifestyle counseling included weight reduction, nutrition counseling, exercise counseling, and tobacco cessation. Weight reduction refers to information given to patient or referral to other health professional for purpose of weight reduction. Nutrition includes food and/or beverage consumption discussion during visit for general dietary guidelines or disease prevention, or referral to dietitian and nutritionist. Exercise education included any discussion

related to physical condition/fitness and general health promotion or disease prevention or referral to fitness professional (excluding physical therapy). Tobacco education included discussion on health effects of tobacco use, such as cigarettes, cigars, chewing tobacco, and secondhand smoke, and referral for smoking cessation programs.

Since 2006, NAMCS has used the Lexicon Plus<sup>®</sup> generic component classifications database, a comprehensive database of all prescription drug products in the US drug market<sup>15</sup>. Generic statin medications atorvastatin, fluvastatin, lovastatin, pitavastatin, pravastatin, and rosuvastatin were searched across drug reported lists for each visit. Number of drugs recorded ranged from 8 in 2006 to 10 in 2012 to 30 in 2014.

Atherosclerotic cardiovascular disease (ASCVD) defined by International Classification of Disease Codes, 9<sup>th</sup> version, Clinical Modifications (ICD-9-CM) from 2006-2015, and comparable 10<sup>th</sup> version (ICD-10-CM) for 2016 from diagnosis list of sampled visits (**Supplemental Table**).

Patient sample weights derived from NAMCS cluster sampling used to produce nationally representative sample. Univariate frequency was stratified by year and comorbidities. Multivariable logistic regression analysis examined lifestyle counseling use by year, comparing post-2013 to years prior. Odds of lifestyle counseling (weight reduction, diet/nutrition, exercise, tobacco cessation, any counseling) compared prior to and post-2013. All models adjusted for sociodemographic variables (age, sex, race/ethnicity, insurance, specialty, census region, MSA) and comorbidities (ACVD, hypertension, diabetes, hyperlipidemia). In all analysis, 95% confidence intervals were reported, p<0.05 was considered statistically significant. Analyses were performed using R version 3.6.2 (R foundation).

#### Results:

Overall, from 2006-2016, 42,362 outpatient visits involved statin users in the US, representing an average 96,024,037 total visits per year. Average age was 67 (SD, 12) years, with 50% female, 90% non-Hispanic white, and 37% from southern census region. Common comorbidities among statin users included hypertension (65%), hyperlipidemia (61%), and diabetes (32%) (**Table 1**). Demographic breakdown did not significantly change between study years 2006-2016.

For lifestyle counseling, diet counseling held steady from 2006-2011 (range 17.9%-22.5%), however dipped in 2012 to 10.5%, increasing steadily to 20.5% in 2016. Exercise counseling declined from 19.3% in 2006 to 12.3% in 2007, fluctuating slightly through 2016 at 15.7%. Weight reduction varied from 8% in 2006 to 6.3% in 2016. Tobacco education remained low with little variability at 3.7% in 2006 to 3.9% in 2016 (**Figure 1**).

Modest variations by sex were found, with males receiving slightly more exercise and diet counseling from 2007-2011 compared to females but is attenuated after 2012. No sex variation was found in weight and tobacco counseling (**Figure 2**).

Current smokers constituted 4381 (10.3%) outpatient visits from our sample, representing 36,137,448 total visits from 2006-2016. Among smokers, 30.5% received tobacco counseling 2006 and 32.2% in 2016, with little variation across years. Male smokers received more tobacco counseling in a majority of study years (**Figure 3**).

Obese patients constituted 4720 (11.1%) outpatients visits from our sample, representing 28,311,183 total visits from 2006-2016. Among obese patients, 28.2% received weight reduction in 2006 and 25.9% in 2016, with little variation across (**Figure 4**). Males with

obesity received more weight reduction from 2007-2010, however females with obesity received more post 2011. Exercise counseling among obesity was 32.1% in 2006, dipped to 18.6% in 2012, and increasing to 34.1% in 2016 (**Figure 4**). Diet counseling among obesity was 40.6% in 2006, dipping slightly to 26.6% in 2012, returning to 40.7% in 2016. Females consistently received slightly more diet counseling compared to males.

Likelihood of any lifestyle counseling among statin users did not significantly change post-2013 (**Table 2**). On multivariable analysis, adjusted for sociodemographic variables and comorbidities, odds of receiving any lifestyle counseling were not statistically different post-2013 compared to pre-2013. For each individual counseling, again no significant change was seen post-2013. By age, the odds of receiving counseling decreased with older age. For visits involving those aged ≥70 years compared to 40-49 years, odds of receiving counseling post-2013 was weight: 0.35 (95% CI: 0.25, 0.48), diet: 0.73 (95% CI: 0.58, 0.91), exercise: 0.71 (95% CI: 0.56, 0.9), tobacco: 0.33 (95% CI: 0.21, 0.52). Increases in all lifestyle counseling were seen among comorbidities ASCVD, hypertension, diabetes, and hyperlipidemia with few exceptions.

Compared to family practice, other specialty practices less likely to use weight (OR: 0.7, 95% CI: 0.52, 0.95), diet/nutrition (OR: 0.64, 95% CI: 0.5, 0.83), exercise (OR: 0.71, 95% CI: 0.53, 0.95), tobacco (OR: 0.66, 95% CI: 0.51, 0.85), and any counseling (OR: 0.69, 95% CI: 0.56, 0.85) post-2013 (**Table 2**).

Inconsistent differences found by insurance and MSA.

#### Discussion:

In this exploratory analysis of ambulatory care visits from 2006-2016 using NAMCS, high-risk ASCVD patients were less likely to receive lifestyle counseling for lipid management, irrespective of reemphasis from 2013 ACC/AHA guidelines. Diet, exercise, and weight reduction counseling actually decreased over the study period. Tobacco counseling among smokers, as well as weight reduction among obese patients, was suboptimal. Overall, lifestyle counseling showed no significant changes in use post-2013. Counseling use decreased with increasing age and showed no significant relationship with insurance type or census region. The ACC/AHA<sup>11</sup>, Centers for Disease Prevention and Control (CDC)<sup>16,17</sup> and US Preventive Services Task Force<sup>18</sup> all recommend lifestyle counseling to reduce cardiovascular risk. Unfortunately, we show that this has not translated into clinical practice.

Similar trends in lifestyle counseling among high-risk ASCVD patients have been previously reported. In patients with peripheral artery disease (PAD), only 22% received exercise or diet counseling, comparable to our results for exercise and diet (20.5% and 15.7%, respectively) )<sup>19</sup>. Only 35.8% of current smokers with PAD received tobacco counseling, again similar to tobacco counseling trends presented (32.2% in 2016. In a population of hyperlipidemia office-based visits from 2013-2014, again decreases in nutrition (39.7%-22.4%), exercise (32.1%-16%), and tobacco counseling can be seen<sup>20</sup>. Among pre-diabetes patients who would benefit from diet, exercise, and weight reduction counseling, prevalence of counseling was less than 25%<sup>21</sup>.

We report the 2013 ACC/AHA guidelines showed no significant improvement in lifestyle counseling utilization in primary care office-based visits. Noteworthy, dissemination and

implementation of clinical guidelines may be delayed<sup>22</sup>, particularly among cardiovascular patients<sup>23</sup>. Despite this, the Adult Treatment Panel III, published in 2001, also emphasized important of lifestyle counseling among high-risk groups for both secondary and primary prevention<sup>24</sup>. Therefore, it is unlikely that results presented here are a consequence of lack of dissemination of lifestyle counseling importance.

A potential solution to increasing lifestyle counseling utilization by primary care physicians is use of electronic medical record auto generated clinical reminders among statin users. However, these have been shown to be suboptimal at improving counseling use among obese patients for weight reduction<sup>25</sup>.

Medical education is a significant barrier to implementation of lifestyle counseling in primary care. Many providers lack the confidence and ability to perform lifestyle counseling, therefore leading to low utilization<sup>26</sup>. It is possible, however, to improve competency of primary care providers, either through active practice during medical training or supplemental experience in continuing medical education<sup>27</sup>. Use of mobile applications and smart band technologies to supplement office-visit counseling has also been shown to improve adherence and outcomes of lifestyle changes<sup>28</sup>. Widespread implementation of these strategies may expand counseling use in primary care settings.

The current study has several strengths. The NAMCS dataset provides annual, nationally representative estimates from very large sample of nonfederal office-based ambulatory care visits, utilizing a clustered sample design. Consistent, annual measurements of variety of items makes NAMCS a powerful tool for healthcare utilization research in outpatient settings and policy research. NAMCS captures number of concurrent medications and prescribing behavior

at the primary care level, moreover it provides more complete information on primary care utilization at the physician level compared to other national databases.

The current study has some noteworthy limitations. NAMCS data is a cross-sectional study, therefore we cannot infer any causal association, however various studies have used NAMCS for temporal trends in ambulatory care for high-risk cardiovascular patients<sup>21, 29, 30, 31, 32</sup>. Moreover, NAMCS is not linked to individual patients, rather based on physician reports from office-based visits and may actually overestimate rates of counseling. Participation in NAMCS is voluntary, therefore differences compared to nonparticipants are difficult to assess and may not represent general population. However, cluster sample design of survey may mitigate this when nationally estimates produced. There are limited data on racial and ethnic variation in NAMCS with less than 10% Black patients across survey years<sup>33</sup>. More work in racially and ethnically diverse populations are needed to accurately evaluate disparities in counseling use.

Although lifestyle counseling was offered at ambulatory visits, we were not able to capture adherence. It has been reported that among recently prescribed statin users who received diet or exercise counseling, half achieved significant changes in their behaviors as a result<sup>34</sup>. Insufficient adherence among cardiovascular patients may be associated with a variety of factors downstream of primary care, such as financial limitations, medical comorbidities, access to resources, and misinformation<sup>35</sup>.

We report underutilization of lifestyle counseling among ASCVD patients. Despite national guidelines and evidence supporting lifestyle counseling to reduce cardiovascular risk factors, they remain underutilized in primary care settings. Behavioral change and adherence to lifestyle counseling are key quality improvement metrics for cardiovascular disease risk

reduction and is linked to improved patient outcomes. It is critical to disseminate and incorporate national guidelines into primary care as this can greatly improve outcomes in high-risk patients.

# References

- 1. Virani SS, Alonso A, Aparicio HJ, et al. *Heart Disease and Stroke Statistics-2021 Update: A Report From the American Heart Association*. Vol 143.; 2021. doi:10.1161/CIR.00000000000950
- 2. CDC. Heart Disease Facts & Statistic. Centers for Disease Control and Prevention. Publish 2020. Accessed April 22, 2021. 2020. https://www.cdc.gov/heartdisease/facts.htm.
- 3. Power TP, Ke X, Zhao Z, et al. Clinical characteristics, patterns of lipid-lowering medication use, and health care resource utilization and costs among patients with atherosclerotic cardiovascular disease. *Vasc Health Risk Manag.* 2018;14:23-36. doi:10.2147/VHRM.S146266
- Eckel RH, Jakicic JM, Ard JD, et al. 2013 AHA/ACC guideline on lifestyle management to reduce cardiovascular risk: A report of the American College of cardiology/American Heart Association task force on practice guidelines. *Circulation*. 2014;129(25 SUPPL. 1):76-99. doi:10.1161/01.cir.0000437740.48606.d1
- 5. Rippe JM. Lifestyle Medicine: The Health Promoting Power of Daily Habits and Practices. *Am J Lifestyle Med.* 2018;12(6):499-512. doi:10.1177/1559827618785554
- O'Connor EA, Evans C V., Rushkin MC, Redmond N, Lin JS. Behavioral Counseling to Promote a Healthy Diet and Physical Activity for Cardiovascular Disease Prevention in Adults with Cardiovascular Risk Factors: Updated Evidence Report and Systematic Review for the US Preventive Services Task Force. JAMA - J Am Med Assoc. 2020;324(20):2076-2094. doi:10.1001/jama.2020.17108
- 7. Blokstra A, Van Dis I, Verschuren WMM. Efficacy of multifactorial lifestyle interventions in patients with established cardiovascular diseases and high risk groups. *Eur J Cardiovasc Nurs*. 2012;11(1):97-104. doi:10.1016/j.ejcnurse.2010.10.005
- 8. Suissa K, Larivière J, Eisenberg MJ, et al. Efficacy and Safety of Smoking Cessation Interventions in Patients with Cardiovascular Disease: A Network Meta-Analysis of Randomized Controlled Trials. *Circ Cardiovasc Qual Outcomes*. 2017;10(1):1-10. doi:10.1161/CIRCOUTCOMES.115.002458
- Liljehult J, Christensen T, Molsted S, Overgaard D, Mesot Liljehult M, Møller T. Effect and efficacy of lifestyle interventions as secondary prevention. *Acta Neurol Scand*. 2020;142(4):299-313. doi:10.1111/ane.13308
- 10. Wadden TA. Lifestyle Modification Approaches for the Treatment of Obesity in Adults. *Am Psychol*. 2020;75(2):235-251. doi:10.1037/amp0000517.Lifestyle
- 11. Stone NJ, Robinson JG, Lichtenstein AH, et al. 2013 ACC/AHA guideline on the treatment of blood cholesterol to reduce atherosclerotic cardiovascular risk in adults: A report of the american college of cardiology/american heart association task force on practice guidelines. *Circulation*. 2014;129(25 SUPPL. 1):1-45.

doi:10.1161/01.cir.0000437738.63853.7a

- 12. Anderson Rothman A, Wagner EH, Showstack JA. Chronic illness management: What is the role of primary care? *Ann Intern Med*. 2003;138(3):256-261. doi:10.7326/0003-4819-138-3-200302040-00034
- 13. Melvin CL, Jefferson MS, Rice LJ, et al. A systematic review of lifestyle counseling for diverse patients in primary care. *Prev Med (Baltim)*. 2017;100:67-75. doi:10.1016/j.ypmed.2017.03.020
- 14. Ambulatory Health Care Data Homepage. https://www.cdc.gov/nchs/ahcd/index.htm.
- 15. National drug code directory. https://www.fda.gov/drugs/drug-approvals-and-databases/national-drug-code-directory.
- 16. Roetert EP, Editor C, Biscayne K. Prevent Heart Disease. 2021;28(3). https://www.cdc.gov/heartdisease/prevention.htm.
- 17. U.S. Department of Health and Human Services Promotion, Office of Disease Prevention and Health. Heart Disease and Stroke | Healthy People 2020. *Heal People 2020*. 2014:1. https://www.healthypeople.gov/2020/topics-objectives/topic/heart-disease-andstroke%0Ahttps://www.healthypeople.gov/2020/topics-objectives/topic/heart-diseaseand-stroke/objectives.
- Krist AH, Davidson KW, Mangione CM, et al. Behavioral Counseling Interventions to Promote a Healthy Diet and Physical Activity for Cardiovascular Disease Prevention in Adults with Cardiovascular Risk Factors: US Preventive Services Task Force Recommendation Statement. JAMA - J Am Med Assoc. 2020;324(20):2069-2075. doi:10.1001/jama.2020.21749
- 19. Berger JS, Ladapo JA. Underuse of Prevention and Lifestyle Counseling in Patients With Peripheral Artery Disease. *J Am Coll Cardiol*. 2017;69(18):2293-2300. doi:10.1016/j.jacc.2017.02.064
- Jackowski RM, Pogge EK, Early NK, Fairman KA, Sclar DA. Provision of Lifestyle Counseling and the Prescribing of Pharmacotherapy for Hyperlipidemia Among US Ambulatory Patients: A National Assessment of Office-Based Physician Visits. *Am J Cardiovasc Drugs*. 2018;18(1):65-71. doi:10.1007/s40256-017-0247-y
- 21. Wu J, Ward E, Lu ZK. Addressing Lifestyle Management During Visits Involving Patients with Prediabetes: NAMCS 2013–2015. *J Gen Intern Med*. 2019;34(8):1412-1418. doi:10.1007/s11606-018-4724-z
- 22. Grimshaw J, Eccles M, Thomas R, et al. Toward evidence-based quality improvement. Evidence (and its limitations) of the effectiveness of guideline dissemination and implementation strategies 1966-1998. *J Gen Intern Med*. 2006;21 Suppl 2(Suppl 2):S14-20. doi:10.1111/j.1525-1497.2006.00357.x

- 23. Stafford RS, Radley DC. The underutilization of cardiac medications of proven benefit, 1990 to 2002. *J Am Coll Cardiol*. 2003;41(1):56-61. doi:10.1016/S0735-1097(02)02670-0
- 24. Cleeman JI. Executive summary of the third report of the National Cholesterol Education Program (NCEP) expert panel on detection, evaluation, and treatment of high blood cholesterol in adults (adult treatment panel III). *J Am Med Assoc*. 2001;285(19):2486-2497. doi:10.1097/00019048-200106000-00021
- 25. Bae J, Huerta TR, Ford EW. Cardiovascular disease documentation and counseling in electronic medical records. 2016. doi:10.1016/j.ypmed.2016.03.017
- 26. Hivert MF, Arena R, Forman DE, et al. Medical Training to Achieve Competency in Lifestyle Counseling: An Essential Foundation for Prevention and Treatment of Cardiovascular Diseases and Other Chronic Medical Conditions: A Scientific Statement from the American Heart Association. *Circulation*. 2016;134(15):e308-e327. doi:10.1161/CIR.00000000000442
- Hauer KE, Carney PA, Chang A, Satterfield J. Behavior change counseling curricula for medical trainees: a systematic review. *Acad Med*. 2012;87(7):956-968. doi:10.1097/ACM.0b013e31825837be
- 28. Lugones-Sanchez C, Sanchez-Calavera MA, Repiso-Gento I, et al. Effectiveness of an mHealth Intervention Combining a Smartphone App and Smart Band on Body Composition in an Overweight and Obese Population: Randomized Controlled Trial (EVIDENT 3 Study). *JMIR mHealth uHealth*. 2020;8(11):e21771. doi:10.2196/21771
- 29. Stafford RS, Radley DC. The underutilization of cardiac medications of proven benefit, 1990 to 2002. *J Am Coll Cardiol*. 2003;41(1):56-61. doi:10.1016/S0735-1097(02)02670-0
- Ibrahim SL, Jiroutek MR, Holland MA, Sutton BS. Utilization of angiotensin converting enzyme inhibitors (ACEI) and angiotensin receptor blockers (ARB) in patients diagnosed with diabetes: Analysis from the National Ambulatory Medical Care Survey-NC-ND license (http://creativecommons.org/licenses/by-nc-. 2016. doi:10.1016/j.pmedr.2016.01.005
- Robbins R, Seixas A, Jean-Louis G, et al. National patterns of physician management of sleep apnea and treatment among patients with hypertension. *PLoS One*. 2018;13(5):1-11. doi:10.1371/journal.pone.0196981
- 32. Fontil V, Pletcher MJ, Khanna R, Guzman D, Victor R, Bibbins-Domingo K. Physician underutilization of effective medications for resistant hypertension at office visits in the United States: NAMCS 2006-2010. *J Gen Intern Med*. 2014;29(3):468-476. doi:10.1007/s11606-013-2683-y
- 33. Willson MN, Neumiller JJ, Sclar DA, Robison LM, Skaer TL. Ethnicity/Race, use of pharmacotherapy, scope of physician-ordered cholesterol screening, and provision of diet/nutrition or exercise counseling during us office-based visits by patients with hyperlipidemia. *Am J Cardiovasc Drugs*. 2010;10(2):105-108. doi:10.2165/11532820-

00000000-00000

- 34. McAleer SF, Cupples ME, Neville CE, McKinley MC, Woodside J V., Tully MA. Statin prescription initiation and lifestyle behaviour: A primary care cohort study. *BMC Fam Pract*. 2016;17(1):1-8. doi:10.1186/s12875-016-0471-6
- 35. Prior PL, Suskin N. Exercise for stroke prevention. *Stroke Vasc Neurol*. 2018;3(2):59-68. doi:10.1136/svn-2018-000155

# Figures

# Table 1: Demographic characteristics of statin user, 2006-2016

	Frequency, %										
Characteristics	2006	2007	2008	2009	2010	2011	2012	2013	2014	2015	2016
N (1,000s)	68,882	81,042	89,743	114,494	109,821	100,420	92,138	114,816	128,071	138,039	108,493
Age											
40-49	8.7%	9.0%	7.1%	8.1%	8.8%	6.7%	7.3%	7.0%	6.5%	5.6%	6.2%
50-59	19%	20%	21%	20%	18%	18%	20%	19%	19%	20%	20%
60-69	27%	27%	27%	28%	31%	27%	29%	30%	30%	30%	32%
≥70	45%	43%	46%	44%	42%	48%	44%	44%	45%	45%	42%
Sex (male)	51%	49%	51%	51%	51%	50%	50%	51%	49%	47%	46%
Race/Ethnicity											
NH <sup>1</sup> White	93%	92%	89%	90%	88%	91%	91%	89%	92%	86%	91%
NH <sup>1</sup> Black	7.5%	7.6%	11%	9.8%	12%	9.1%	9.1%	11%	8.1%	14%	9.1%
Insurance type											
Private	41%	40%	41%	43%	41%	37%	39%	37%	36%	35%	36%
Medicare	49%	50%	52%	52%	53%	58%	54%	55%	57%	56%	56%
Medicaid/CHIP	7.0%	5.5%	2.6%	2.6%	2.8%	3.5%	3.3%	4.8%	4.4%	6.7%	6.0%
Other	3.2%	3.9%	4.6%	3.1%	2.9%	2.1%	3.4%	3.4%	2.6%	2.2%	2.2%
MSA <sup>2</sup>											
MSA	87%	88%	90%	86%	89%	85%	87%	91%	91%	93%	91%
Not MSA	13%	12%	9.7%	14%	11%	15%	13%	8.6%	9.3%	6.6%	8.8%
Census Region											
Midwest	21%	21%	21%	16%	19%	18%	19%	21%	21%	19%	20%
Northeast	18%	19%	22%	31%	23%	21%	17%	22%	23%	23%	30%
South	38%	40%	39%	36%	38%	34%	41%	36%	36%	35%	33%
West	23%	19%	19%	17%	19%	27%	23%	21%	21%	23%	17%
Obesity	13%	9.4%	10%	14%	12%	12%	10%	11%	15%	12%	13%
Hypertension	61%	58%	63%	67%	63%	68%	62%	65%	69%	67%	68%
Diabetes	29%	28%	28%	32%	31%	34%	31%	33%	34%	36%	36%
Hyperlipidemia	62%	53%	59%	67%	60%	64%	58%	60%	65%	63%	60%
Cerebrovascular	5.0%	4.7%	4.0%	5.7%	4.0%	6.1%	6.0%	5.6%	5.7%	5.0%	6.4%
Tobacco	11%	11%	8.4%	10%	8.8%	10%	12%	11%	11%	11%	10%
Renal failure	4.5%	3.3%	5.3%	5.3%	4.1%	9.1%	4.2%	4.9%	7.6%	11%	6.2%
Renariandre	2.66	2.38	2.48	2.77	2.50	2.82	2.48	2.57	3.00	3.00	3.02
Nm. Conditions <sup>3</sup>	(1.51)	(1.45)	(1.49)	(1.49)	(1.51)	(1.48)	(1.45)	(1.46)	(1.63)	(1.75)	(1.73)
Specialty	(1.51)	(1.45)	(1.49)	(1.49)	(1.51)	(1.40)	(1.43)	(1.40)	(1.05)	(1.75)	(1.73)
Family	27%	26%	25%	25%	24%	29%	29%	30%	28%	27%	36%
Internal	33%	28%	23%	32%	24%	29%	29%	24%	28%	27%	18%
Other <sup>4</sup>	33% 40%	28% 47%	28% 47%	32% 42%	29% 47%	27% 45%	28% 44%	24% 46%	23% 49%	22% 52%	18% 47%
	40%	4/70	4/70	4270	4/70	43%	4470	40%	49%	5270	4/%
Counseling	0.00/	6 59/	7 20/	0.00/	7.00/	7 40/	2 00/		1 70/	F 40/	C 20/
Weight	8.0%	6.5%	7.3%	9.0%	7.0%	7.1%	3.8%	5.5%	4.7%	5.4%	6.3%
Nutrition	24%	19%	18%	21%	18%	18%	11%	14%	16%	18%	21%
Exercise	19%	12%	13%	16%	13%	12%	7.9%	10%	11%	13%	16%
Tobacco <sup>1</sup> = Non-Hispanic	3.7%	2.5%	2.0%	3.7%	3.4%	3.1%	2.4%	3.0%	3.8%	3.7%	3.9%

<sup>1</sup> = Non-Hispanic

<sup>2</sup> = Metropolitan status area

<sup>3</sup> = Average number of chronic conditions, mean (SD)

<sup>4</sup> = Pediatrics, general surgery, OB/GYN, Orthopedic surgery, Cardiovascular diseases, Dermatology, Urology, Psychiatry, Neurology, Ophthalmology, Otolaryngology, All other

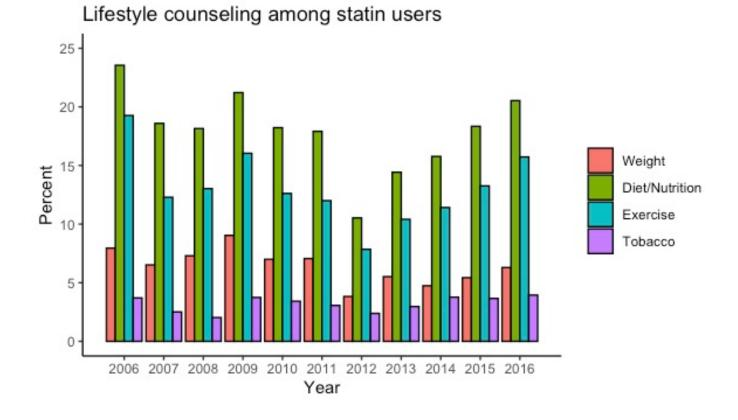
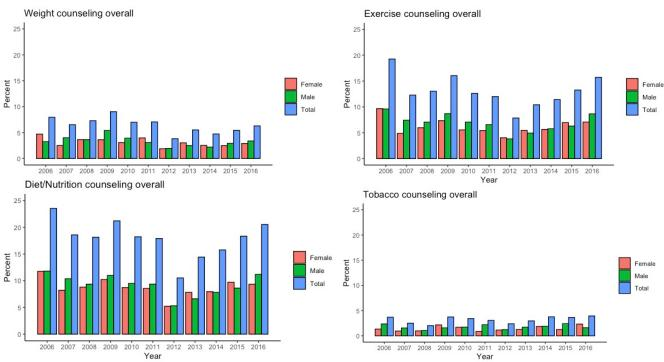


Figure 1: Overall lifestyle counseling among statin users 40 years or older



### Figure 2: Point prevalence of lifestyle counseling stratified by sex

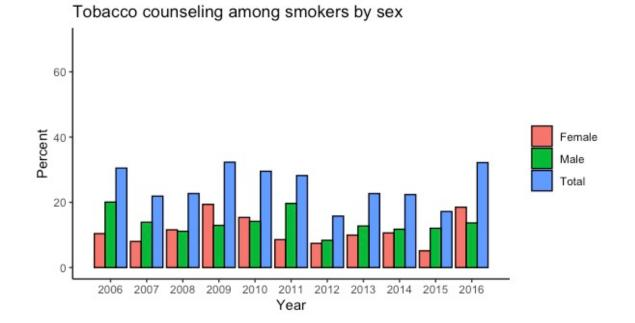
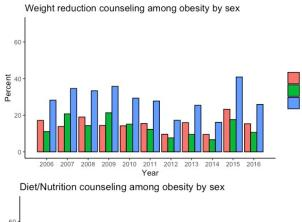
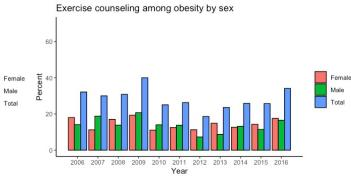
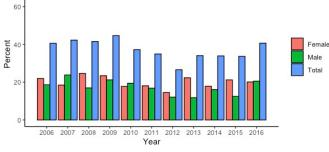


Figure 3: Frequency of tobacco cessation counseling among current smokes by sex



## Figure 4: Frequency of lifestyle counseling among obesity by sex





# Table 2: Multivariable Logistic Regression models, lifestyle counseling among statin users 2006-2013 vs. 2014-2016

١	Weight Reduction		Diet/Nutrition		Exercise		Tobacco cessation		Any counseling	
iables	OR	95% CI	OR	95% CI	OR	95% CI	OR	95% CI	OR	95% CI
t 2013	1.16	(0.91, 1.49)	0.84	(0.67, 1.05)	0.81	(0.63, 1.05)	0.94	(0.66, 1.36)	0.88	(0.72, 1.07)
-49 (ref)	-	-	-	-	-	-	-	-	-	-
-59	0.81	(0.61, 1.08)	0.96	(0.78, 1.17)	0.99	(0.8, 1.22)	1.07	(0.75, 1.54)	0.9	(0.75, 1.07)
-69 (	0.57*	(0.43, 0.75)	0.82	(0.67, 1.01)	0.83	(0.67, 1.03)	0.64*	(0.43, 0.94)	0.78*	(0.65, 0.93)
0 (	0.35*	(0.25, 0.48)	0.73*	(0.58, 0.91)	0.71*	(0.56, 0.9)	0.33*	(0.21, 0.52)	0.62*	(0.51, 0.76)
(male=ref)	1.03	(0.89, 1.21	0.98	(0.87, 1.1)	0.88	(0.78, 1.0)	0.88	(0.71, 1.1)	0.97	(0.87, 1.07)
e/Ethnicity										
l <sup>1</sup> White (ref)	-	-	-	-	-	-	-	-	-	-
I <sup>1</sup> Black	1.01	(0.73, 1.38)	1.29	(1.0, 1.66)	1.26	(0.94, 1.67)	0.99	(0.67, 1.46)	1.17	(0.94, 1.46)
VD 2	1.68*	(1.04, 2.71)	1.15	(0.78, 1.68)	1.56*	(1.1, 2.21)	2.17*	(1.2, 3.9)	1.32	(0.96, 1.82)
1 1	1.39*	(1.14, 1.69)	1.29*	(1.13, 1.46)	1.37*	(1.18, 1.58)	1.2	(0.88, 1.64)	1.27*	(1.14, 1.42)
petes 2	1.81*	(1.53, 2.15)	1.7*	(1.48, 1.94)	1.38*	(1.17, 1.63)	0.95	(0.68, 1.31)	1.5*	(1.33, 1.7)
erlipidemia 2	2.03*	(1.62, 2.54)	2.08*	(1.75, 2.47)	2.02*	(1.65, 2.46)	1.65*	(1.31, 2.07)	1.96*	(1.71, 2.25)
irance										
vate (ref)	-	-	-	-	-	-	-	-	-	-
edicare	0.93	(0.76, 1.13)	0.88	(0.76, 1.01)	0.87	(0.74, 1.01)	1.73*	(1.22, 2.46)	0.94	(0.82, 1.07)
edicaid/CHIP	1.05	(0.62, 1.77)	0.77	(0.57, 1.03)	0.64*	(0.44, 0.93)	2.3*	(1.33, 4.01)	0.95	(0.74, 1.22)
cialty										
mily (ref)	-	-	-	-	-	-	-	-	-	-
ernal	1.31	(0.99, 1.74)	1.35*	(1.03, 1.77)	1.25	(0.92, 1.69)	1.19	(0.78, 1.8)	1.4*	(1.11, 1.78)
her² (	0.70*	(0.52 <i>,</i> 0.95)	0.64*	(0.5, 0.83)	0.71*	(0.53, 0.95)	0.66*	(0.51, 0.85)	0.69*	(0.56, 0.85)
sus Region										
ortheast (ref)	-	-	-	-	-	-	-	-	-	-
dwest	0.76	(0.53, 1.09)	0.75	(0.56, 1.0)	0.76	(0.53, 1.1)	0.74	(0.42, 1.29)	0.72*	(0.55, 0.93)
uth (	0.68*	(0.49, 0.94)	0.81	(0.61, 1.08)	0.85	(0.6, 1.2)	0.74	(0.42, 1.28)	0.78	(0.6, 1.0)
est (	0.57*	(0.4, 0.82)	0.7*	(0.48, 0.93)	0.75	(0.51, 1.1)	0.66	(0.36, 1.22)	0.66*	(0.5, 0.88)
۹ (urban=ref)	0.79	(0.57, 1.11)	0.73*	(0.56, 0.95)	0.79	(0.59, 1.06)	1.15	(0.75, 1.76)	0.85	(0.7, 1.03)
est (	0.57*	(0.4, 0.82)	0.7*	(0.48, 0.93)	0.75	(0.51, 1.1)	0.66	(0.36, 1.22)	0.66*	¢

\*= p<0.05

<sup>1</sup> = Non-Hispanic

<sup>2</sup> = Pediatrics, general surgery, OB/GYN, Orthopedic surgery, Cardiovascular diseases, Dermatology, Urology, Psychiatry, Neurology, Ophthalmology, Otolaryngology, All other

Model = post2013 + Age + Sex + Race/Ethnicity + ASCVD + HTN + Diabetes + Hyperlipidemia + Insurance + Specialty + Census Regions + Metropolitan

# Supplemental Table 1

	Code		
Name	ICD-10 (10/01/2015)	ICD-9	
Atherosclerosis	170	440	
Atherosclerosis of aorta	170.1	440.1	
Atherosclerosis of native arteries of the extremities	170.2	440.2(0,1,2, 3,4,9)	
Atherosclerosis of unspecified type of bypass graft(s) of the extremities	170.3	440.3	
Atherosclerosis of autologous vein bypass graft(s) of the extremities	170.4	440.31	
Atherosclerosis of Nonautologous biological bypass graft(s) of the extremities	170.5	440.32	
Atherosclerosis of nonbiological bypass graft(s) of the extremities	170.6		
Atherosclerosis of other type of bypass graft(s) of the extremities	170.7		
Atherosclerosis of other arteries	170.8	440.8	
Other and unspecified atherosclerosis	170.9	440.9	
Angina pectoris	120	413	
Unstable angina	120.0	411.1	
Angina pectoris with documented spasm	120.1	413.1	
Other forms of angina pectoris	120.8	413.0	
Angina pectoris, unspecified	120.9	413.9	
Acute myocardial infarction	121		
ST elevation (STEMI) myocardial infarction of anterior wall	121.0	410.(0,1,2) 410.1(0,1,2)	
ST elevation (STEMI) myocardial infarction of inferior wall	121.1	410.2(0,1,2) 410.3(0,1,2) 410.4(0,1,2)	
ST elevation (STEMI) myocardial infarction of other sites	121.2	410.5(0,1,2) 410.6(0,1,2) 410.8(0,1,2)	
ST elevation (STEMI) myocardial infarction of unspecified site	121.3		
Non-ST elevation (NSTEMI) myocardial infarction	121.4	410.7(0,1,2)	
Acute myocardial infarction, unspecified	121.9	410.9(1,2,3)	
Other type of myocardial infarction	I21.A		
Other acute ischemic heart disease	124		
Other forms of acute ischemic heart disease	124.8	411.89	

Acute ischemic heart disease, unspecified	124.9	
Family history of ischemic heart disease and other	Z82.4	V17.3
diseases of the circulatory system	-	_
Transient cerebral ischemic attacks and related	G45	
syndromes		
Vertebro-basilar artery syndrome	G45.0	435 435.(0,1,2,3 ,8,9)
Carotid artery syndrome (hemispheric)	G45.1	
Multiple and bilateral precerebral artery syndromes	G45.2	
Amaurosis fugax	G45.3	
Transient global amnesia	G45.4	
Other transient cerebral ischemic attacks and related syndromes	G45.8	
Transient cerebral ischemic attack, unspecified	G45.9	
Family history of stroke	Z82.3	V17.1
Nontraumatic subarachnoid hemorrhage (0)	160 160.(0,1,2,3,4, 5,6,7,8,9)	430
Nontraumatic intracerebral hemorrhage (0)	l61.(0,1,2,3,4, 5,6,7,8,9)	431
Other and unspecified nontraumatic intracranial hemorrhage	l62 l62.(0,1,9)	432.(0,1,9)
Cerebral infarction	l63 l63.(0,1,2,3,4, 5,6,8,9)	
Occlusion and stenosis of precerebral arteries, not	165	433
resulting of cerebral infarction	165.(0,1,2,8,9)	433.0(0,1) 433.1(0,1) 433.2(0,1) 433.3(0,1) 433.8(0,1) 433.9(0,1)
Occlusion and stenosis of cerebral arteries, not resulting in cerebral infarction	166 166.(0,1,2,3,8, 9)	434 434.0(0.1) 434.1(0,1) 434.9(0,1)
Cerebral atherosclerosis	167.2	
Other peripheral vascular diseases	I73 I73.(0,1,8,9)	443 443.0 443.1

	443.2(1,2,3,
	4,9)
	443.8(1,2,9)
	443.9